

B. Tech Curriculum and Syllabus (2024) - Semester I & II Biomedical Engineering

Branch Code: BME

(SHR/AC/Auto/ Acad. Council /B.Tech/3/Syll./BME)

Recommended by BoS on 29/08/2024

Approved by Academic Council on 31/08/2024

Preface to the Curriculum

The B.Tech. Biomedical Engineering (BME) curriculum is meticulously drafted to cultivate industry-ready professionals endowed with creativity and innovative thinking. This comprehensive curriculum includes induction programs, core and elective courses, practical courses, projects, internships, skill enhancement courses, and extracurricular activities. Designed to total 170 credits, the curriculum ensures a holistic education that prepares students for the dynamic field of Biomedical Engineering. Below is a detailed overview of the curriculum's salient features:

- 1. **Project-Based Learning Courses:** From the first semester to the fifth semester, one course integrated with Project-Based Learning **(PBL)** empowers students with creativity, engaging them in meaningful projects to learn, explore, and investigate. PBL promotes teamwork and collaboration, essential skills for any professional, by having students work together in teams, each contributing unique skills and perspectives to achieve a common goal.
- **2. Skill Enhancement Courses**: These courses are designed to provide students with industry-relevant certifications from reputed organizations, enhancing their employability by certifying their skill sets. They are integral to the academic curriculum and offered from Semester 1 to Semester 5, each carrying one credit.
- **3. Foreign Language Courses**: To prepare students for global careers, the curriculum includes options to learn foreign languages, promoting cross-cultural communication skills and international collaboration. These courses are available in the seventh semester.
- **4. Program Electives and Micro Specializations**: Students can pursue microspecializations by completing thematic courses, which allow them to gain in-depth knowledge in specific sub-areas of their discipline. Starting in the fourth semester, this provides an opportunity for focused learning and expertise in emerging fields in alignment with program elective courses.
- **5. Industry Elective Courses**: Offered jointly with industry partners, these courses ensure relevance and practical applicability. The academic department and industry partners develop and assess them collaboratively, without end-semester examinations, providing continuous and practical learning experiences.
- **6. Startups and Entrepreneurial Skills**: The curriculum encourages students to pursue startups, offering options to engage in product-based or service-based startups during their seventh and eighth semesters. This fosters innovation, creativity, and entrepreneurial skills, preparing students for the dynamic business environment.
- **7. Courses Embedded with Practicals**: The curriculum includes theory courses embedded with practicals and projects, ensuring students apply theoretical knowledge to real-world problems. This hands-on approach enhances learning outcomes and practical skills.

- **8. Internships**: The program includes mandatory internships, allowing students to gain industry exposure and practical experience. Students can undertake at least four to six months of internship in a recognized industry, research organization, or prestigious institution relevant to their field. This bridges the gap between academic learning and industry requirements, enhancing employability.
- 9. Community Work, Social Responsibility, and Universal Human Value Courses: The curriculum integrates opportunities for community work and socially relevant projects, promoting civic responsibility and leadership skills. Universal Human Value courses also aim to cultivate a holistic understanding of life, enhancing physical and mental well-being and social and life skills. These courses address various dimensions of life, including individual, family, society, and the environment, promoting a healthy and harmonious lifestyle.
- **10.Activity Points**: In addition to academic credits, students must earn activity points through participation in extracurricular activities such as sports, cultural events, community service, and entrepreneurship. This holistic approach ensures the development of leadership, teamwork, and communication skills, preparing students for global challenges.
- **11.MOOC Courses:** Students selected for internships can fulfil their credit requirements in the seventh and eighth semesters through MOOC courses, providing flexibility and additional learning opportunities.
- **12.Higher Credit Elective:** These courses carry more than the standard credit weight of elective courses. They allow students pursuing honors to reduce the number of required courses by earning additional credits through higher-credit electives. Additional credits earned from higher credit electives can be credited towards the total credit requirement of the honors program, with a maximum of 12 additional credits being applied towards the honors credit requirement.

This curriculum is designed to seamlessly blend theoretical knowledge with practical experience, foster interdisciplinary learning, and enhance employability through hands-on projects and internships, preparing students for successful careers in Biomedical engineering.

General Course Structure

1. Credit and Courses:

Credits are a unit of measurement for coursework based on the number of hours of instruction required per week. One hour of classroom lecture (L), 60 minutes long per week and carried out during all weeks of the semester, is considered one instructional unit or one credit. The same goes for a tutorial (T) or a project (R) that is 60 minutes long per week and carried out during all weeks of the semester. In addition, a minimum of 120 minutes per week of laboratory session, practical or fieldwork, training (P) or a

combination of these, carried out during all weeks of the semester, is also considered one Instructional Unit or one Credit.

Classification	Credit assigned
1 Hour Lecture [L] per week	1 Credit
1 Hour Tutorial [T] per week	1 Credit
1 Hour Project [R] per week	1 Credit
1-2 Hours Practical [P] per week	1 Credit
3-4 Hours Practical [P] per week	2 Credit

• For internship/Start-Up/Main project, the credit weightage for equivalent hours is 50% of that for lectures/tutorials

2. Course Category and Credits

The B.Tech. Program curriculum has 168 academic credits and 2 additional pass/fail credits that can be gained through 100 activity points. The program is expected to accommodate courses from other disciplines so that students have multi-disciplinary exposure. Additionally, the program should provide sufficient opportunities for students to enhance their communication, soft, managerial, and technical skills. Depending on the program, the courses should fall under the engineering, basic science, humanities science, and management categories. The structure of the UG program should essentially have the following categories of courses with the breakup of credits as given:

Sl. No	Category	Code	Credits	
1	Humanities and Social Sciences including Management	НМС	9	
1	Courses	TIMC	J	
2	Basic Science Courses	BSC	20	
3	Engineering Science Courses	ESC	26	
4	Programme (Professional) Core Courses	PCC	52	
5	Programme (Professional) Core Courses-Project Based	PBL	16	
5	Learning	PDL	10	
6	Program Elective Courses	PEC	18	
7	Open Elective Courses/Industry Linked Elective	OEC/ILE	9	
8	Project Work and Seminar	PS	12	
9	UHV and Community Work	PW	1	
10	Skill Enhancement Courses	SEC	5	
11	Mandatory Student Activities.	MSA	2	
	Total Mandatory Credits	17	' 0	

A 10% to 15 % deviation in credits is permitted under each discipline. While developing the curriculum, the department offering the program should ensure that the students attain the above distribution upon completing their program. Either Minor or Honors can be opted from the optional specialization.

The courses are organized into 1/2/3/4 credit courses based on the content delivery mechanism and desired depth. The delivery methods include Theory-only, Theory with tutorial, Theory with practice, Theory with project, etc. The L-T-P-R-C for each course indicates the number of credits delivered as Lecture (L), Tutorial (T), Practical (P), Project (R) and the total instructional delivery indicated as Credits (C).

$$C = L + T + [P/2] + R$$

Apart from lectures, tutorials, practical/practice and project hours, the curriculum offers Self-learning hours (S) that indicate the number of hours students are expected to spend for activities that should be completed outside the class defined by the faculty handling courses. The activities aim to support learning and should be initiated by the students themselves without guidance or direction from tutors. For each course, the self-learning hour per week is calculated as:

$$S = (L*1+P*1+[R/2])$$

Categories of courses included in the curriculum and their L-T-P-R-C components are given in the table below:

Sl. No.	Lecture- Tutorial- Practical- Project [L-T-P-R]	Credit [C]	Description
1.	1-0-2-0	ED2ICATIO	Theory course without End Semester
2.	1-0-0-0	1	Examination [ESE]
3.	2-0-2-1	4	Theory course embedded with practical and project
4.	3-1-0-0	4	Theory course embedded with tutorial
5.	3-0-0-0	3	Theory
6.	2-0-0-0	2	Theory course
7.	3-0-2-0	4	Theory course embedded with practical
8.	3-0-0-1	4	Theory course embedded with project
9.	0-0-2-0	1	Practical course without ESE
10.	0-0-3-0	2	Practical course
11.	0-0-0-3	2	Mini Project
12.	0-0-3-0	2	Seminar
13.	0-0-0-8	4	Major Project/Internship/Start-Up
14.	0-0-0-0	1	MOOC Course
		Manc	atory Courses
15.	0-0-2-0	1	Skill Enhancement Courses
		Minor/	Honors Course

16.	4-0-0-0	4	Theory course
17.	0-0-0-4	4	Project only course

3. Course Code

Every course of B. Tech. The program shall take a code from the table given below.

Course	Description
category	
PCC	Program (Professional) Core Courses
PBL	Project Based Learning
CLT	Combined Lab Theory
PEC	Professional Elective Course
OEC	Open Elective Course
BSC	Basic Science Course
ESC	Engineering Science Course
HMC	Humanities, Social Sciences and Management course
MOOC	MOOC Course
IEL	Industry Elective Course
PW	Socially Relevant course
PS	Project Work and Seminar
SEC	Skill Enhancement Courses
HR	Honours
MR	Minor

Structure of Course Code: Each course will be identified by a unique Course Code consisting of eight alphanumeric characters, formatted as **24XXYABC**. The code can be interpreted as follows: "24" represents the regulation year, "XX" is the course category code, "Y" indicates the course delivery mode, "A" is the semester number (ranging from 1 to 8, with 0 indicating the course is offered in both odd and even semesters), "B" denotes the version of the course under each category, and "C" signifies the course sequence number.

For example, 24CET303 is a theory course offered by the civil engineering department in the third semester of the 2024 scheme.

24BML408 - laboratory course offered by the biomedical engineering department in the fourth semester of the 2024 scheme

The detailed expansion of the abbreviation of the course code structure is listed in the table below:

XX	Y	A	В	C
Course category	Course delivery mode	Semest er No	Version of the course	Serial No: of Course

4. Allotted and Cumulative Credits ION IS DEDICATION

The allotted and cumulative credits are given in the table below:

Semester	Allotted Credits	Cumulative Credits
First	21	-
Second	22	43
Third	26	69
Fourth	24	93
Fifth	24	117
Sixth	23	140
Seventh	17	157
Eighth	11	168

	FIRST SEMESTER (July-December)														
	10 Days Compulsory Induction Program														
Sl. No:	Slot	Course Code	Course Type	(Course Name) Structure Marks						Hrs./ Week					
			J F		L	T	P R CIA ESE								
1	A	24MAT121	BSC	Linear Algebra, Differential Equations and Laplace transforms	3	0	0	0	40	60	3	3			
2	В	24CYC132	BSC- CLT	Chemistry for Bioengineering 3 0 2 0 50 50					4	5					
3	С	24EST123	ESC	Engineering Mechanics for Biomedical Engineers	3	0	0	0	40	60	3	3			
4	D	24EST134	ESC	Basics of Electrical & Electronics Engineering	4	0	0	0	40	60	4	4			
5	F	24ESR105		Algorithmic Thinking with Python	2	0	2	1	50	50	4	5			
6	L	24ESL006	ESC	Basic Electrical and Electronics Engineering Workshop		0	2	0	50		1	2			
7	I*	24HUT107	НМС	Communicative English	0	0	2	0	100		1	2			
8	J*	24SEK10N	SEC	Skill Enhancement Course -1							1				
				Total							21	24			

	SECOND SEMESTER (January-June)													
Sl. No:	Slot	Course Course Course Title Code Type (Course Name)		St	Cre ruc	tu	re	Ma			Hrs./ Week			
110.		Couc	Турс	(course name)	L	T	P	R	CIA	ESE	uits	WCCK		
1	A	24MAT221		Infinite Series, multiple integrals & Vector Calculus	3	0	0	0	40	60	3	3		
2	В	24PHC222	BSC- CLT	Physics for Electrical Science	Physics for Electrical Science 3				50	50	4	5		
3	С	24EST003	ESC	Engineering Graphics	3	0	0	0	40	60	3	3		
4	D	24ESC204	ESC- CLT	Programming in C		0	2	0	50	50	4	5		
5	Е	24BMR205		Anatomy and Physiology for Biomedical Engineers	3	0	0	1	50	50	4	4		
6	I*	24HUT006	НМС	Professional Ethics & Sustainable Development	1	0	2	0	100		2	3		
7	L	24ESL007	ESC	Computer Aided Drawing (CAD) & Manufacturing 0 0 2 workshop		0	50		1	2				
8	J*	24SEK10N	SEC	Skill Enhancement Course-2							1			
				Total							22	25		

*No Grade Points will be awarded for the MOOC, I and J slot courses. The self-learning (S) hours for each course is calculated based on the formulae, S = (L*1+P*1+[R/2])

SEMESTER-I SYLLABUS

r	A TANDAD AY CERDA													
24M	1AT12		NEAR A FFERE		-	TIONS	AND	L	Т	P	R		Year o Introd	f uction
		LA	PLACE	TRAN	SFOR	MS		3	0	0	0	3	2024	
Prear	nble:													
The co										•				
Algebr	a, Diff	erentia	ıl equa	tions	and	Lapla	ice T	ransfo	orm	s. To	opic	s li	ike Or	dinary
Differe	ntial E	quatior	ıs, Mult	ivariab	ole Cal	culus a	nd La	place	Tra	nsfor	m a	re i	nclude	d. This
course	helps	the lea	arners	in mod	deling	and an	nalyzi	ng ph	ysi	cal p	heno	ome	ena inv	olving
	continuous changes of variables or parameters with the help of modern tools and has													
applications across all engineering domains.														
Prerequisite: Single variable calculus and matrix theory.														
Course Outcomes: After the completion of the course the student will be able to														
CO 1		-	auss el rmine v						•				equati	ons
CO 2			r positi										ficients	s for
CO 2			nogene											
			int coef				ciicot	13 IIIIC	aı	umci	CIICI	ai c	quatio	113
CO 3	_		oncept				es to e	valua	te t	he ev	tren	na c	of two	
603			nctions			ivative	.3 10 0	varua	ic i	iic cx	ici Cii	iia C	or two	
CO 4			ace trar		_	ze seco	nd or	der or	dir	arv d	liffe	ren	tial equ	lation
		-	nt coef							3			•	
	1				CO - F	O MA	PPINO	j						
CO	P01	P02	P03	P04	P05	P06	P07	PO	8	P09	PO	10	P011	P012
CO1	3	3	2	3	2									
CO2	3	3	2	3	IC ATIO	MIC DI	DICV	TION						
CO3	3	3	2	3	2	7415 01	DICA	014						
CO4	3	2	2	2										
					Asses	sment	Patte	rn						
				Conti	nuous	s Asses	smer	ıt Toc	ols				emeste	
Bloon	n's Cat	egory	Tes	st1		Test 2	2	Othe			Exa	ami	ination	i
Reme	mber			$\sqrt{}$		√	,						$\sqrt{}$	
Under	stand			$\sqrt{}$			r						$\sqrt{}$	
Apply		-				√								
Analy	ze													
Evalua	ate													
Create	Create													

		Mark Di	stribu	ition of C	IA		
			Lo	ecture [L]			
Course Structure [L-T-P-R]		Attendance	Assi	gnment	Test-1	Test-2	Total Marks
3-0-0-0		5		10	12.5	12.5	40
		Total Ma	ark d	istributio	n		
Total Marks		CIA (Marks)		ESE (N	larks)	ESE	Duration
100		40		6	0	2.	5 hours
	Eı	nd Semester Ex	amin	ation [ES	E]: Pattern		
PATTERN		PART A PART B					ESE Marks
PATTERN 1	from	nestions (2 Quest neach module), eastion carries 3 m ks: (3x8 =24 ma	ach arks	from ea which 1 be answ questio maximu division Each qu marks.	ions will be ach module, question s vered. Each n can have um of two s ns. nestion carr	out of should a ub	60
		S	YLLA				

MODULE I: Linear Algebra(9 hours)

(Text 2: Relevant topics from section 7.3, 7.4, 7.5, 8.1, 8.4)

Linear systems of equations, Solution by Gauss elimination, Row echelon form and rank of a matrix, Fundamental theorem for linear systems - homogeneous and non-homogeneous (without proof), Eigen values and Eigen vectors, Diagonalization of matrices.

MODULE II: Ordinary Differential Equations (9 hours)

(Text 2: Relevant topics from section 2.1, 2.2, 2.6, 2.7)

Homogeneous linear ODEs of second order, Superposition principle, General solution, Homogeneous linear ODEs of second order with constant coefficients (Method to find general solution, solution of linear Initial Value Problem). Non homogeneous ODEs (with constant coefficients)- General solution, Particular solution by the method of undetermined coefficients (Particular solutions for the functions ke^{ax}, kxⁿ). Initial value Problem for Non Homogeneous Second order linear ODE (with constant coefficients).

MODULE III:Multi variable Calculus -Partial derivatives (9 hours)

(Text 1: Relevant topics from section 13.2, 13.3, 13.4, 13.5,13.8)

Limits and continuity, Partial derivatives, Partial derivatives viewed as rate of change and slopes, Second order and higher order partial derivatives, Local Linear approximations, Chain rule, total derivative, Implicit differentiation, relative maxima and minima.

MODULE IV: Laplace Transform(9 hours)

(Text 2: Relevant topics from section 6.1, 6.2, 6.3, 6.5)

Laplace Transform, Inverse Laplace Transform, Linearity property, First shifting theorem, Transform of derivatives, Solution of Initial value problems by Laplace transform (Second order linear ODE with constant coefficients with initial conditions at t=0), Unit step function and its transform (without solution of ordinary differential equation involving unit step function), Second shifting theorem, Convolution theorem (without proof) and its application to finding inverse Laplace transform of products of functions.

Text books

- 1. H. Anton, I. Biven, S. Davis, "Calculus", Wiley, 10th edition, 2015.
- 2. Erwin Kreyszig, Advanced Engineering Mathematics, 10thEdition, John Wiley & Sons, 2016.

Reference books

- 1. B.S. Grewal, Higher Engineering Mathematics, Khanna Publishers, 36 Edition.2010.
- 2. Veerarajan T., Engineering Mathematics for first year, Tata McGraw-Hill, New Delhi, 2008.
- 3. Peter V. O'Neil, Advanced Engineering Mathematics, Cengage, 7th Edition, 2012.
- 4. G.B. Thomas and R.L. Finney, Calculus and Analytic geometry, 9th th Edition, Pearson, Reprint, 2002.
- 5. Louis C Barret, C Ray Wylie, Advanced Engineering Mathematics, Tata McGraw Hill, 6th edition, 2003.
- 0. J. Stewart, Essential Calculus, Cengage, 2nd edition, 2017.

NPTEL/SWAYAM Courses for reference:

- 1. NPTEL :: Advanced Linear Algebra https://archive.nptel.ac.in/courses/111/107/111107164/
- 2. NPTEL :: Mathematics Ordinary Differential Equations https://archive.nptel.ac.in/courses/111/108/111108081/
- 3. NPTEL :: Mathematics NOC: Laplace Transform https://archive.nptel.ac.in/courses/111/106/111106139/

No.	COURSE CONTENTS AND LECTURE SCHEDULE	No. of Hours [36 hours]
	MODULE 1 [9 hours]	
1.1	Linear systems of equations	1
1.2	Solution by Gauss elimination	2
1.3	Row echelon form and rank of a matrix	1
1.4	Fundamental theorem for linear systems	1
1.5	Homogeneous and non-homogeneous linear systems (without proof)	1

1.6	Eigen values and Eigen vectors	1					
1.7	Diagonalization of matrices	2					
	MODULE II [9hours]						
2.1	Homogeneous linear ODEs of second order	1					
2.2	Superposition principle and General solution	2					
2.3	Homogeneous linear ODEs of second order with constant coefficients (Method to find general solution, solution of linear Initial Value Problem)	1					
2.4	Non homogenous ODEs (with constant coefficients)	1					
2.5	Particular solution by the method of undetermined coefficients (Particular solutions for the functions keax, kxn).	2					
2.6	Initial value Problem for Non Homogeneous Second order linear ODE (with constant coefficients)	2					
	MODULE III [9 hours]						
3.1	Limits and continuity	1					
3.2	Partial derivatives	1					
3.3	Partial derivatives viewed as rate of change and slopes	1					
3.4	Second-order and higher order partial derivatives	1					
3.5	Local Linear approximations	1					
3.6	Chain rule	1					
3.7	Total derivative	1					
3.8	Implicit differentiation	1					
3.9	Relative maxima and minima	1					
	MODULE IV [9 hours]						
4.1	Laplace Transform EDUCATION IS DEDICATION	1					
4.2	Inverse Laplace Transform	1					
4.3	Linearity property	1					
4.4	First shifting theorem	1					
4.5	Transform of derivatives	1					
4.6	Solution of Initial value problems by Laplace transform (Second order linear ODE with constant coefficients with initial conditions at t=0)	1					
4.7	Unit step function and its transform (without solution of ordinary differential equation involving unit step function)	1					
4.8	Second shifting theorem	1					
4.9	Convolution theorem (without proof) and its application to finding	1					
	inverse Laplace transform of products of functions.						
	CO Assessment Questions						
	1. Find the rank, eigen values and eigen vectors of the given matrix $\begin{bmatrix} -1 & 2 & 22 \\ 6 & 8 & 26 \\ -8 & 20 & 16 \end{bmatrix}$	Κ.					

CO-1	2. Diagonalize the matrix \[\begin{pmatrix} 1 & 2 & 3 \\ 6 & 8 & 6 \\ 8 & 2 & 1 \end{pmatrix} \]
	3. Solve the following linear system of equations using Gauss elimination Method: x + y - z = 9, 8y + 6z = -6, -2x + 4y - 6z = 40. Team work: Use a CAS to write a program for Gauss elimination and back substitution
	(a) that does not include pivoting and (b) that does include pivoting.
CO-2	 Find a general solution of y^{II}-25y=0.Check your answer by substitution. Solve the IVP, y^{II}+16y=17e^x,y(0) =6, y^I(0)=-2. Find a general solution of 4y^{II}+32y^I+63y=0. Show the details of your calculation.
CO-3	 Find f_x(x,y) and f_y(x,y) for f(x,y)=2x³y²+2y+4x and use those partial derivatives to Compute f_x(1,3) and f_y(1,3). Locate all relative extrema and saddle points of f (x, y) = 3x² - 2xy + y² - 8y. Team work: Use a graphing tool or software to visualize the function g(x,y)=x³-3xy²+y³. Identify and classify the extrema.
CO-4	 Solve the IVP by the Laplace transform y¹+2y=0, y (0) =1.5 Find L(f), if f(t) = t cos4t. Sketch the graph of f(t) if F(s) = 1/S³

EDUCATION IS DEDICATION

Prepared by Mrs.Savitha Paul Asst. Prof, ASH

24CYC132	CHEMISTRY FOR BIOENGINEERING	L	T	P	R	С	Year of Introduction
		3	0	2	0	4	2024

Preamble:

Provide students with comprehensive exploration of electrochemistry, corrosion mechanisms, engineering materials, molecular spectroscopy, analytical techniques, and environmental chemistry. Students will gain insights into the fundamental concepts, advanced methodologies, and practical applications essential for addressing contemporary challenges in materials science and environmental sustainability. This course equips learners with the knowledge and skills necessary to analyse, innovate, and implement solutions in bioengineering, ensuring a robust foundation for tackling complex real-world problems.

Prerequisite: Basic knowledge in Chemistry and Physics

Course Outcomes: After the completion of the course the student will be able to

- **CO 1** Employ the fundamental principles of electrochemistry and corrosion, to explore their potential applications across bioengineering sectors. (Apply)
- Apply knowledge of different engineering materials to select and integrate appropriate materials in various electronic sectors through practical experimentation in the laboratory. (Apply)
- CO 3 Interpret various analytical techniques effectively in biomedical and biotechnology domains. (Apply)
- CO 4 Understand and apply the principles of environmental chemistry and waste management. (Apply)

CO - PO MAPPING

CO	P01	PO2	P03	P04	P05	P06	P07	P08	P09	PO10	P011	PO12
CO1	3	3	2	2					2			
CO2	3	3		2					2			
CO3	3	3		2					2			
CO4	3	3	3	2		2	3		2			

Assessment Pattern

	Continuous	Assessment T	End Semester Examination	
Bloom's Category	Test1	Test 2	Other tools	Examination
Remember	$\sqrt{}$			V
Understand	$\sqrt{}$			V
Apply	V			

Analyses										
Evaluate										
Create										
	Assessment Pattern for the Lab component									
Bloom's Ca	ategory			Continuous Assessment Tools						ools
				Cla	ass w	ork			Т	est1
Remember					$\sqrt{}$					$\sqrt{}$
Understand										$\sqrt{}$
Apply										$\sqrt{}$
Analyse										
Evaluate										
Create										
		M	ark	Distri	butio	n of CIA	١			
			1	The	ory [L	T]		Practi	cal	
Course Str [L-T-P		Attendanc E0	ouc.	Assi gnm ent		1 Test-]	Conti nuous Asses sment	Lab Exam	Total Marks
3-0	-2-0	5		5	7.5	7.5		15	10	50
		T	ota	l Mark	distr	ibution				
Total M	larks	CIA ((Marks)			ESE (Marks)	ESE D		uration
100)		50			50	J		2 ł	nours
	End Semester Examination [ESE]: Pattern									
PATTERN PART A			PART B					ESE Mark		
PATTERN Total of 8 Questions, Answer any 6 questions.			mod be a Eac 3 su	dule, ou inswer h ques ibdivis	ut of wed. tion caions.	l be given hich 1 comments of the second sec	ue: a r	stion s naxim	should	50

marks (6x3 =18 marks)	(4x8 = 32 marks)	
--------------------------	------------------	--

SYLLABUS

MODULE I: Electrochemistry and Corrosion Science (9 Hours)

Electrochemical Cell- Electrode potential- Nernst equation for single electrode and cell (numerical problems), Reference electrodes – SHE & Calomel electrode – construction and working, Electrochemical series – applications, glass electrode & pH measurement, conductivity- measurement. Li-ion battery: construction and working. **Corrosion** –Electrochemical corrosion mechanism (acidic & alkaline medium), Galvanic series, Corrosion control methods - cathodic protection, sacrificial anodic protection and impressed current cathodic protection, electroplating of copper, electroless plating of copper.

MODULE II: Engineering Materials (9 Hours)

Fuels: Calorific value – HCV and LCV, experimental determination of calorific value of solid fuels. Octane & Cetane number. Biofuels- biodiesel, green hydrogen

Lubricants: Classification - solid, semisolid and liquid lubricants. Properties of lubricants - viscosity index, flash point, fire point, cloud point, pour point & aniline point.

Nanomaterials - Classification based on dimension & materials - Synthesis - Sol gel & chemical reduction -bio-applications of nanomaterials - carbon nanotubes, fullerenes, graphene - structure, properties & application.

Polymers – Biodegradable polymers- PHBV, PLA -Synthesis, properties and applications, Conducting polymers-classification, Polyaniline & Polypyrrole-synthesis, properties and applications.

MODULE III: Molecular Spectroscopy and Analytical Techniques (9 Hours)

Molecular Spectroscopy: Types of spectra- molecular energy levels, beer lambert's law, numerical problems. Electronic spectroscopy – principle, types of electronic transitions –Role of Conjugation in absorption maxima,

instrumentation, applications, Vibrational spectroscopy – principle, number of vibrational modes, vibrational modes of CO_2 and H_2O , applications.

Chromatography- Chromatography- classification, principle, applications **Electron Microscopic Techniques:** SEM - Principle, instrumentation and applications.

MODULE IV: Environmental Chemistry (9 Hours)

Water characteristics – Hardness, types of hardness, temporary and permanent, Disadvantages of hard water, Degree of hardness (Numerical). Water softening methods-ion exchange process-principle, procedure and advantages. Water disinfection methods – chlorination, breakpoint chlorination, ozone and UV irradiation. Dissolved oxygen (DO), BOD and COD- definition, significance.

Waste Management: Air Pollution- Sources & effects, greenhouse gases, ozone depletion, control methods. Sewage water treatment- primary, secondary and tertiary, flow diagram -trickling filter and the UASB process.

Text books

- 1. Dr. Muhammad Arif M, Smt. Kavitha P Nair, Dr. Annette Fernandez "Engineering Chemistry", Owl Books, 2021
- 2. Engineering Chemistry- B. L. Tembe, Kamaluddin, M. S. Krishnan-2018
- 3. Instrumental Methods of Analysis- H. H. Willard, L. L. Merritt, CBS Publishers,7th Edition, 2005

Reference books

- 1. Fundamentals of Molecular Spectroscopy, C. N. Banwell McGraw-Hill, 4th edn., 2017.
- 2. Principles of Physical Chemistry, B. R. Puri, L. R. Sharma, M. S. Pathania Vishal Publishing Co 47th Edition, 2017.
- 3. Engineering Chemistry- Jain & Jain, Dhanpath Rai Publishing Company,17th Edition, 2015.
- 4. Introduction to Spectroscopy, Donald L. Pavia Cengage Learning India Pvt. Ltd
- 5. Polymer Chemistry: An Introduction, Raymond B. Seymour, Charles E. Carraher Marcel Dekker Inc 4th Revised Edition, 1996
- The Chemistry of Nanomaterials: Synthesis, Properties and Applications, Prof. Dr. C. N. R. Rao, Prof. Dr. h.c. mult. Achim Müller, Prof. Dr. A. K. Cheetham Wiley-VCH Verlag GmbH & Co. KGaA 2014
- 7. Organic Electronics Materials and Devices, Shuichiro Ogawa Springer Tokyo 2024.
- 8. Instrumental Methods of Analysis- H. H. Willard, L. L. Merritt, CBS Publishers,7th Edition,2005

NPTEL/SWAYAM Courses for reference:

Module - I

- 1. https://archive.nptel.ac.in/courses/104/106/104106137/ Elementary Electrochemistry
- 2. https://archive.nptel.ac.in/courses/113/105/113105102/ Electrochemical Energy storage
- 3. https://archive.nptel.ac.in/courses/113/104/113104082/ Corrosion Module II

- 1. https://archive.nptel.ac.in/courses/113/104/113104102/ Nanomaterials and their properties
- 2. https://archive.nptel.ac.in/courses/104/105/104105124/ Introduction to Polymer Science
- 3. https://archive.nptel.ac.in/courses/103/105/103105110/ Fuel and combustion technology

Module III

- 1. https://nptel.ac.in/courses/104106122/ Fundamentals of spectroscopy Module IV
- 1. https://archive.nptel.ac.in/courses/122/106/122106030/Environmental chemistry and analysis

No.	COURSE CONTENTS AND LECTURE SCHEDULE	No. of Hours[36]
1.1	Electrochemical Cell- Electrode potential, Nernst equation for single electrode and cell (numerical problems), Reference electrodes – SHE & Calomel electrode –construction and working.	3
1.2	Electrochemical series – applications, glass electrode & pH measurement, conductivity- measurement.	2
1.3	Li-ion battery: construction and working.	1
1.4	Corrosion –electrochemical corrosion mechanism (acidic & alkaline medium), Galvanic series	1
1.5	Corrosion control methods - cathodic protection, sacrificial anodic protection and impressed current cathodic protection, electroplating of copper, electroless plating of copper.	2
	MODULE II: Engineering Materials (9 Hours)	
2.1	Fuels: Calorific value – HCV and LCV, experimental determination of calorific value of solid fuels. Octane & Cetane number. Biofuels-biodiesel, green hydrogen	2
2.2	Lubricants: Classification - solid, semisolid and liquid lubricants. Properties of lubricants – viscosity index, flash point, fire point, cloud point, pour point & aniline point.	2
2.3	Nanomaterials - Classification based on dimension & materials, Synthesis - sol gel & chemical reduction, bio-applications of nanomaterials, carbon nanotubes, fullerenes, graphene - structure, properties & application.	2

2.4	Polymers – PHBV, PI	LA -Synthesis, pr	operties and applications	1			
2.5	Conducting polymers-classification, polyaniline & polypyrrole-synthesis, properties and applications. biomedical application of polymers						
MC	DDULE III: Molecular	r Spectroscopy a	nd Analytical Techniques (9 Ho	ours)			
3.1	Molecular spectrosco beer lambert's law, r		ectra- molecular energy levels, ms.	1			
3.2	Electronic spectroscopy – principle, types of electronic transitions, 2 role of conjugation in absorption maxima, instrumentation, applications.						
3.3	Vibrational spectroscopy – principle, number of vibrational modes, vibrational modes of CO ₂ and H ₂ O, applications.						
3.4	Chromatography- Chromatography- classification, principle, 2 applications						
3.5	Electron Microscopic Techniques: SEM - principle, instrumentation and applications.						
	MODULE I	V: Environment	al Chemistry (9 Hours)				
4.1	Water characteristics - Hardness - types of hardness, temporary and permanent, disadvantages of hard water, degree of hardness (numericals).						
4.2	Water softening procedure and advan		exchange process-principle,	2			
4.3	Water disinfection methods – chlorination, break point 2 chlorination, ozone and UV irradiation. Dissolved oxygen (DO), BOD and COD- definition & significance.						
4.4	Waste management- Air Pollution- sources & effects, greenhouse gases, ozone depletion, control methods.						
4.5	Sewage water treatment -primary, secondary and tertiary, flow diagram -trickling filter and the UASB process.						
	LE	SSON PLAN FOR	R LAB COMPONENT				
No.	Topic	No. of Hours	Experiment (24 hrs	s)			
	Electrochemistry and Corrosion Calibration of pH meter and determination of pH of a solution						

	C - :	I	Data and a state of a literature of a sile of a state of a sile of				
	Science		Determination of cell constant and conductance of solutions				
2	Engineering		1. Synthesis of polymers				
	Materials		a) Urea-formaldehyde resin				
			b) Phenol-formaldehyde resin				
		6	2. Determination of flash point of oils and				
			fats by using Pensky-Martens apparatus				
			Estimation of copper in brass.				
3	Molecular		Determination of wavelength of				
	Spectroscopy and		absorption maximum and colorimetric				
	Analytical Techniques	6	estimation of Fe3+ in solution				
			Determination of molar absorptivity of a compound (KMnO ₄ or any water- soluble				
			food colorant)				
4	Environmental		1. Estimation of dissolved oxygen by				
	Chemistry		Winkler's method				
		8	2. Estimation of total hardness of water- EDTA method				
			3. Estimation of chloride content in water				
	(Any 2	experiments fro	om each topic are to be completed)				
		EDUCATION	HS DEDICATION				
		CO Asse	essment Questions				
		•	a 1 M ZnSO ₄ solution at 25°C. Calculate the				
	_		Zn^{2+}] = 1 M and E°(Zn^{2+} Zn) = -0.76 V. Discuss temperature and concentration variations.				
	_	•	series, predict the feasibility of a reaction				
CO1	between iron m	etal and a copp	er(II) sulphate solution. Provide the relevan				
201	half-reactions and explain your reasoning.						

- 3. Give the construction of Li-ion cell. Give the reactions that take place at the electrodes during charging and discharging. What happens to anodic material when the cell is 100% charged.
- 4. Calibrate the pH meter and determine pH of a given solution.

CO 2

- 1. Differentiate between solid, semisolid, and liquid lubricants. Provide examples of each and discuss their typical applications.
- 2. Explain the difference between Higher Calorific Value (HCV) and Lower Calorific Value (LCV). How these values are experimentally determined for solid fuels?
- 3. Compare and contrast the methods used to determine octane number and

	cetane number, and evaluate their significance in fuel quality assessment. 4. Synthesize Urea-formaldehyde resin and find its yield.
	1. A dye solution of concentration 0.08M shows absorbance of 0.012 at 600 nm;
	while a test solution of same dye shows absorbance of 0.084 under same conditions. Calculate the concentration of the test solution.
	2. Outline the principle of DTA. Analyse a DTA graph of CaC ₂ O ₄ .H ₂ O and interpret
CO 3	the observed endothermic and exothermic peaks
	3. You are given an IR spectrum of an unknown compound. Describe the steps
	you would take to identify functional groups present in the compound.
	4. Determine the wavelength of absorption maximum and colorimetric
	estimation of Fe ³⁺ in solution.
	1. Determine the temporary, permanent and total hardness of water solution using EDTA method.
	2. Explain the ion exchange resins and the process for removal of hardness of
	water? How exhausted resins are regenerated?
CO 4	3. Sketch the flow diagram of the different steps in sewage treatment. Explain
CO 4	the Each step.
	4. Calculate the temporary and permanent hardness of a water sample which
	contains
	$[Ca^{2+}] = 160 \text{ mg/L}, [Mg^{2+}] = 192 \text{ mg/L} \text{ and } [HCO_3^-] = 122 \text{ mg/L}.$
	5. Estimate the amount of dissolved oxygen present in the given water sample.



Prepared by Ms. Mayasree O Asst. Prof, ASH

	ENGINEERING	L	Т	P	R	С	Year of
24EST123	MECHANICS FOR						Introduction
	BIOMEDICAL	3	0	0	0	3	2024
	ENGINEERS						

Preamble:

The objective of this course is to expose the students to the fundamental concepts of mechanics and enhance their problem-solving skills. It introduces students to the influence of applied force systems and types of fluid flows and behaviour of fluids. After this course students will be able to recognize similar problems in real-world situations and respond accordingly.

Prerequisite: Nil

Course Outcomes: After the completion of the course the student will be able to

- **CO 1** Use the applicable principles or theorems to solve problems of mechanics [Apply]
- CO 2 Identify and describe the components of the system of forces acting on a rigid body and fundamental terms of elastic deformable bodies. [Understand]
- \mathbf{CO} 3 Determine the solution of dynamic problems using appropriate theorems. [Apply]
- **CO 4** Understand fluid kinematics and different types of fluid flow [Understand]

CO - PO MAPPING

CO	P01	PO2	P03	P04	PO5	P06	P07	P08	P09	P010	P011	PO12
CO1	3	2	2									
CO2	3	3					7					
CO3	3	3	2			/						
CO4	3	3										

Assessment Pattern

	Continuou	s Assessmo	ent Tools	NEnd Semester Examination
Bloom's Category Remember	Test1	Test 2	Other tools	
Remember	1	1	✓	✓
Understand	✓	1	✓	✓
Apply	✓	1	✓	✓
Analyse			1	
Evaluate				
Create				
		lault Diatui	l	CI A

Mark Distribution of CIA

Course Structure		Th	eory [L-T]		Total Marks
[L-T-P-R]	Attendance	Assignment	Test-1	Test-2	

3-0-0-0 5		10	12.5	12.5	40		
		Т	otal Mark di	stribution			
Total Marks	s C	IA (Marks)	ESE (M	arks)	ES	E Duration	n
100 40			60		2 1	Hrs 30Min	S
End Semester Examination [ESE]: Pattern							
PATTERN	PART	A	PART B				ESE Marks
PATTERN 1	questi modul Questi marks	:: (3x8 =24	module, o answered maximum Each qu	ut of which . Each ques of 2 subdiv	carries 9 m	should be ve a	60

Module I: Resultant of Force Systems, Equilibrium of Rigid Bodies

Introduction to statics: introduction to branches of mechanics, concept of rigid body scalars and vectors, vector operations, forces in space.

SYLLABUS

Force systems: rectangular components in 2D and 3D, moment and couple, resultants Equilibrium: system isolation and the free-body diagram, equilibrium conditions 2D

Module II: Friction, Analysis of Deformable Bodies

Friction: -laws of friction – analysis of blocks and ladder

Introduction to analysis of deformable bodies – internal forces, Stress – stresses due to normal, shear and bearing load, Definition of linear and shear strains.

Material behaviour – uniaxial tension test – stress-strain diagrams – Hooke's law for linearly elastic isotropic material, Poisson's ratio, Relationship between Young's modulus, Poisson's ratio and rigidity modulus(no derivations)

Module III: Fluid Mechanics Principles

Hydrodynamics- Methods of describing fluid motion, Lagrangian and Eulerian methods, velocity and acceleration, types of fluid flow, description of fluid flow- streamline, pathline and streakline

Continuity equation, Euler's equation, Bernoulli's equation. Reynolds experiment, Reynold's number. Hagen- Poiseuille equation

Module IV: Dynamics of Rigid Bodies

Dynamics – rectilinear translation - equations of motion in kinematics and kinetics - D'Alembert's principle. – motion on horizontal and inclined surfaces

Rotation – kinematics of rotation- equation of motion for a rigid body rotating about a fixed axis

Text Books:

- 1. Timoshenko and Young, Engineering Mechanics, McGraw Hill Publishers.
- 2. Shames, I. H., Engineering Mechanics Statics and Dynamics, Prentice Hall of India.
- 3. R. C. Hibbeler and Ashok Gupta, Engineering Mechanics, Vol. I statics, Vol II Dynamics, Pearson Education.
- 4. S.S Rattan, "Strength of Materials", McGraw Hill, 2nd edition, 2011.
- 5. Mahesh Kumar, Fluid Mechanics and Machines, Pearson, 1st edition, 2019

Reference Books:

- 1. Merriam J. L and Kraige L. G., Engineering Mechanics Vols. 1 and 2, John Wiley.
- 2. Tayal A K, Engineering Mechanics Statics and Dynamics, Umesh Publications.
- 3. Bhavikkatti, S.S., Engineering Mechanics, New Age International Publishers
- 4. F.P. Beer abd E.R. Johnston (2011), Vector Mechanics for Engineers, Vol.I- Statics, Vol.II-Dynamics, 9th Ed, Tata McGraw Hill
- Rajasekaran S and Sankarasubramanian G, Engineering Mechanics Statics and Dynamics, Vikas Publishing House Pvt Ltd.
- Cimbala & Cengel, Fluid Mechanics: Fundamentals and Applications (4th edition, SIE), McGraw Hill, 2019
- 7. Modi P. N. and S. M. Seth, Hydraulics & Fluid Mechanics, S.B.H Publishers, New Delhi

NPTEL/SWAYAM Courses for reference:

- 1. Prof. K. Ramesh, Engineering Mechanics, IIT Madras, https://archive.nptel.ac.in/courses/112/106/112106286/#
- 2. Prof. Raghvendra Gupta, Fundamental Of Fluid Mechanics For Chemical And Biomedical Engineers, IIT Guwahati, archive.nptel.ac.in/content/syllabus-pdf/127103225.pdf (Relevant topics)

No.	COURSE CONTENTS AND LECTURE SCHEDULE Module 1 (10 Hours)	No. of Hours (36)
1.1	Introduction to Mechanics – Mechanics of Rigid Bodies, Mechanics of deformable Bodies and Mechanics of fluids. Relevance of Engineering Mechanics, introduction to studies of bodies at rest (Statics) and studies of bodies in motion (Dynamics). Rigid bodies, Principle of transmissibility of forces, scalars and vectors, vector operations	1
1.2	Vector operations, forces in space– vectorial representation of forces.	1
1.3	simple problems to illustrate vector representations of forces.	1
1.4	Force systems: rectangular components in 2D and 3D - composition and resolution of forces, resultant of forces	1
1.5	moment and couple - methods of moment-Varignon's Theorem of Moments -resultant of parallel forces	1
1.6	System isolation and Free body diagrams	1

1.7	analysis of concurrent forces - resultant and equilibrium equations extended problem solving	1
1.8	General coplanar force system -resultant and equilibrium equations extended problem solving	1
1.9	Solution to practice problems - resultant for concurrent forces in space- extended problem solving	1
1.10	resultant and equilibrium equations extended problem solving	1
	Module II (10 Hours)	
2.1	Friction – sliding friction - Coulomb's laws of friction – analysis of single bodies	1
2.2	Analysis of ladder illustrative examples ladder friction	1
2.3	Problems on friction-extended problem solving.	1
2.4	Introduction to analysis of deformable bodies – internal forces – method of sections – assumptions and limitations	1
2.5	Stress – stresses due to normal, shear and bearing loads –Definition of linear and shear strains.	1
2.6	Material behaviour – uniaxial tension test – stress-strain diagrams for ductile and brittle materials under axial loading, significance of various points on the diagram	1
2.7	stress-strain diagrams for ductile and brittle materials under axial loading	1
2.8	Significance of various points on the diagram	1
2.9	Hooke's law for linearly elastic isotropic material under axial and shear deformation, Poisson's ratio.	1
2.10	Relationship between Young's modulus, Poisson's ratio and rigidity modulus(no derivations)	1
	Module III (8Hours)	
3.1	Hydrodynamics- Methods of describing fluid motion, Lagrangian and Eulerian methods	1
3.2	Velocity and acceleration	1
3.3	Types of fluid flow	1
3.4	Description of fluid flow- streamline, pathline and streakline.	1
3.5	Continuity equation, Euler's equation	1
3.6	Bernoulli's equation.	1
3.7	Reynolds experiment, Reynold's number.	1
3.8	Hagen- Poiseuille equation	1
	Module IV (8 Hours)	
4.1	Introduction to dynamics –kinematics and kinetics review of rectilinear translation	1
4.2	Equations of kinematics – problems to review the concepts	1

4	3	D'Alembert's principle- illustration of the concepts using numerical exercise	1					
4.4	4	Motion on horizontal surfaces, inclined surfaces -Problems	1					
4.	5	Motion of connected bodies – Problems	1					
4.0	6	Rotation – kinematics of rotation						
		Equation of motion for a rigid body rotating about a fixed axis – simple problems for illustration.						
4.8	3	Equation of motion for a rigid body rotating about a fixed axis – simple problems for illustration.	1					
		CO Assessment Questions						
CO 1	1.	Two persons lift a mass of 100 kg by cables passing over two pulleys in figure. Determine the forces P and Q that must be applied by the tw if the body is in equilibrium at the position shown.	o persons i it makes wall is 0.4, along the					
CO 2		A person is standing on the rung of a ladder placed on a smooth he floor against a rough vertical wall. Identify all forces acting on the laddraw its free-body diagram. A car is resting on an inclined plane as shown in figure. Identify all force on the car and draw the free body diagram of the car.	dder and					
CO 3		An engine of weight 500 kN pulls a train weighing 1500 kN up an incin 100. The train starts from rest and moves with constant acceleration a resistance of 5 N/kN. It attains a maximum speed of 36 kmph distance. Determine the tension in the coupling between the train engine and the traction force developed by the engine. A grinding wheel is attached to the shaft of an electric motor with a rat of 1800 rpm. When the power is switched on, the unit attains the rat in 5 sec, and when the power is switched off, the unit comes to reseconds. Assuming uniformly accelerated motion, determine the nurevolutions the unit turns. a) to attain the rated speed and b) to come to rest.	n against in 1 km and the ed speed ed speed est in 90					
CO 4	1.	Prove that for power transmission through pipes, transmission pmaximum when head loss due to friction is one-third of the power available the inlet A fluid flow field is given by V= x2yi+ y2zj- (2xyz + yz2) k. Prove that it of possible steady-incompressible fluid flow. Calculate the velo acceleration at the point (2,1,3).	ailable at					

Prepared by Mr. Anoop Lonappan Asst. Prof, ASH

24ES	T134				FRICAL &		Т	P	R	4 .	ear of	
		ELECTI	RONICS	EN(GINEERIN	1G 4	0	0	0	4	20	24
Prean	nble:					·						
This c	ourse	enables	the st	uden	its to und	derstand	the	basic	conce	ots of	Electri	cal and
Electro	onics E	Engineer	ring. Tł	is c	ourse cov	ers the	topic	s rela	ted to	analy	sis of v	various
electri	cal cir	cuits, e	element	ary	concepts	of ma	gnetic	circı	iits, c	oncept	s behi	nd the
genera	ation o	f altern	ating c	urrei	nt, fundar	mental	electro	nic d	evices	and ci	rcuits	and an
overview of the evolution of modern electronics and its applications.												
Prerequisite: Physics and Mathematics (Higher secondary level)												
Course Outcomes: After the completion of the course the student will be able to												
Apply the concepts and laws to solve DC and AC electric circuits theoretically and using simulation tools [Apply]												
CO 2 Apply the fundamental concepts and theorems to solve magnetic circuits [Apply]												
Analyze the principles of diodes, transistors, and FETs to make basic electronic circuits [Analyze]												
CO 4 Understand communication systems, mobile technologies, and modern electronic applications [Understand]												
					CO - P() MAPP	ING					
CO	P01	P02	PO3	PO4	4 PO5	P06 I	07	P08	P09	P010	P011	
CO1	3	3			•							P012
COI					3							2
CO2	3	3			3							2 2
CO2	3	3			3							2 2 2
CO2					K			INI				2 2
CO2	3			El	Assessi		ıttern	IN .				2 2 2
CO2 CO3 CO4	3 2	3		El	K		nttern	N		End So	emeste	2 2 2 2
CO2 CO3 CO4	3 2		gory	E	Assessi	ious As	sessm	nent ther			emeste	2 2 2 2
CO2 CO3 CO4	3 2 Bloom	3	gory		Assessr	ious As Tools Test 2	sessm	ther				2 2 2 2
CO2 CO3 CO4	3 2 Bloom	3	gory	•	Assessi Continu	Tools Test 2	sessm	ther	V V			2 2 2 2
CO2 CO3 CO4	3 2 Bloom	3	gory	0	Assessi Continu	Tools Test 2	sessm	ther	-			2 2 2 2

Mark Distribution of CIA	
--------------------------	--

Evaluate

Create

Course Structure		Т	heory [L- T]		
	Attendance	Assignment	Test-1	Test-2	Total Marks
4-0-0-0	5	10	12.5	12.5	40

Total Mark distribution									
Total Marks CIA (Marks)			;)	ESE (Marks)	ESE Duration				
100 40				60	2.5 hours				
	<u>tern</u>								
PATTERN PART A			PART B	ESE Marks					
PATTERN 1	qu ma Ma	Questions, each estion carries 3 arks arks: (3x8 =24 arks)	given modu quest answe quest maxir divisi Each marks Marks	question carries 9 s. s: (9x4 = 36 s)	60				
			SYLL	ABUS					

MODULE I: Analysis of DC circuits and Fundamentals of Magnetism (13 hours)

Elementary concepts of DC electric circuits: Ideal and non-ideal voltage and current sources; Ohm's law and Kirchhoff's laws; Resistances in series and parallel; Current and voltage division rules; Capacitors & Inductors: V-I relations and energy stored. Stardelta conversion (resistive networks only-derivation not required)-numerical problems.

Analysis of DC Electric circuits: Mesh current method - matrix representation - Solution of network equations. Node voltage methods-matrix representation-solution of network equations; Theorem and Thevenin's Equivalent Circuit; Norton's Theorem and Norton's equivalent circuit – numerical problems and verification through simulation software.

Elementary Concepts of Magnetic circuits: Magnetic Circuits: Basic Terminology: MMF, field strength, flux density, reluctance - Comparison between electric and magnetic circuits.

Electromagnetic Induction: Faraday's laws, Lenz's law- statically induced and dynamically induced emf – Self-inductance and mutual inductance, coefficient of coupling - numerical problems.

MODULE II: Analysis of AC circuits (9 hours)

Alternating Current fundamentals: Generation of alternating voltages - Representation of sinusoidal, square and saw tooth waveforms: frequency, period, average value, RMS value, peak factor and form factor – numerical problems

AC Circuits: Analysis of simple AC circuits: Purely resistive, inductive & capacitive circuits; Inductive and capacitive reactance, concept of impedance; RL, RC and RLC series circuits- power factor, active, reactive and apparent power - numerical problems and verification through simulation software.

Three phase AC systems: Generation of three phase voltages, advantages of three phase systems, star and delta connections (balanced only), relation between line and phase voltages, line and phase currents, 3-phase power (numerical problems excluded)

MODULE III: Introduction to Electronic devices (12 hours)

Passive and active components in electronics

Working of PN junction diode, V-I characteristics of PN Junction Diode Basics of Zener diode, Zener and avalanche breakdown. Basics of Zener voltage regulator Block diagram of DC power supply Circuit and working of half wave and bridge rectifiers (with and without capacitor filters) Construction, working and V-I Characteristics of BJT, Input output characteristics of CE configuration Comparison of CE, CB and CC configurations Transistor as a switch, Transistor as an amplifier (Circuit Diagram and working) Simscape Onramp, Circuit Simulation Onramp

MODULE IV: Modern Electronics and its applications (10 hours)

General block diagram of a Communication system, Block diagram of Fiber optic Communication system, Block diagram of Satellite Communication, Concept of AM and FM (No derivation required), Block diagram FM superheterodyne receiver, Basic concepts of Wired and Wireless communication, Block diagram of GSM, Comparison of 3G, 4G and 5G communication technologies, IoT based smart homes, IoT based healthcare and agriculture

Text books

- 1. D P Kothari and I J Nagrath, "Basic Electrical Engineering", Tata McGraw Hill, 2010.
- 2. D C Kulshreshtha, "Basic Electrical Engineering", Tata McGraw Hill, 2010.
- 3. ChinmoySaha, Arindham Halder and Debarati Ganguly, Basic Electronics Principles and Applications, Cambridge University Press, 2018.
- 4. M.S.Sukhija and T.K.Nagsarkar, Basic Electrical and Electronics Engineering, Oxford University Press, 2012.
- 5. Wayne Tomasi and Neil Storey, A Textbook On Basic Communication and Information Engineering, Pearson, 2010.

Reference books

- 1. Del Toro V, "Electrical Engineering Fundamentals", Pearson Education.
- 2. T. K. Nagsarkar, M. S. Sukhija, "Basic Electrical Engineering", Oxford Higher Education.
- 3. Hayt W H, Kemmerly J E, and Durbin S M, "Engineering Circuit Analysis", Tata McGraw-Hill
- 4. Hughes, "Electrical and Electronic Technology", Pearson Education.
- 5. V. N. Mittle and Arvind Mittal, "Basic Electrical Engineering," Second Edition, McGraw Hill.
- 6. Parker and Smith, "Problems in Electrical Engineering", CBS Publishers and Distributors.
- 7. S. B. Lal Seksena and Kaustuv Dasgupta, "Fundamentals of Electrical Engineering", Cambridge University Press.
- 8. Anant Agarwal, Jeffrey Lang, Foundations of Analog and Digital Electronic Circuits, Morgan Kaufmann Publishers, 2005.

- 9. Bernard Grob, Ba sic Electronics, McGraw Hill.
- 10. A. Bruce Carlson, Paul B. Crilly, Communication Systems: An Introduction to Signals and Noise in Electrical Communication, Tata McGraw Hill, 5th Edition.

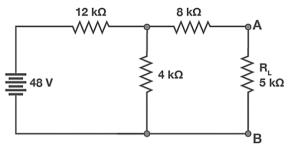
NPTEL/SWAYAM Courses for reference:

- 1. Prof. Ashok Kumar Pradhan, A Basic Course on Electric and Magnetic Circuits, IIT Kharagpur, [NPTEL], https://nptel.ac.in/courses/108105479 (Relevant sections)
- 2. Dr. Nagendra Krishnapura, Basic Electrical Circuits, IIT Madras, [NPTEL], https://nptel.ac.in/courses/108106172 (Relevant sections)
- 3. Mr. Abhijeet Lal & Dr. Onika Parmar, Fundamental of Electronic Engineering Chhattisgarh Swami Vivekanand Technical University (CSVTU) https://onlinecourses.swayam2.ac.in/nou24 ec08/preview
- 4. Prof. Sudeb Dasgupta, microelectronics: Devices to Circuits, IIT Roorkee, https://onlinecourses.nptel.ac.in/noc24 ee139/preview

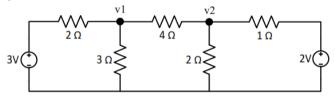
No.	COURSE CONTENTS AND LECTURE SCHEDULE	No. of Hrs. [44]							
	MODULE 1 [13 hours]								
1.1	Ideal and non-ideal voltage and current sources; Ohm's law and Kirchhoff's laws	1							
1.2	Resistances in series and parallel; Current and voltage division rules	1							
1.3	Capacitors & Inductors: V-I relations and energy stored	1							
1.4	Star-delta conversion (resistive networks only-derivation not required)-numerical problems	1							
1.5	Mesh current method - matrix representation - Solution of network equations – numerical problems and verification through simulation software.	2							
1.6	Node voltage methods-matrix representation-solution of network equations - numerical problems and verification through simulation software.	2							
1.7	Thevenin's Theorem and Thevenin's Equivalent Circuit numerical problems and verification through simulation software	1							
1.8	Norton's Theorem and Norton's equivalent circuit numerical problems and verification through simulation software	1							
1.9	Magnetic Circuits - Basic Terminology: MMF, field strength, flux density, reluctance - Comparison between electric and magnetic circuits	1							
1.10	Faraday's laws, Lenz's law- statically induced and dynamically induced emf – Self-inductance and mutual inductance, coefficient of coupling - numerical problems.								
	MODULE II [9 hours]								
2.1	Generation of alternating voltages - Representation of sinusoidal waveforms: frequency, period, average value, RMS value and form factor - numerical problems	2							

2.2	Analysis of simple AC circuits: Purely resistive, inductive & capacitive circuits; Inductive and capacitive reactance, concept of impedance	2							
2.3	RL, RC and RLC series circuits- power factor, active, reactive and apparent power - numerical problems and verification through simulation software.	3							
2.4	Generation of three phase voltages, advantages of three phase 2.4 systems, star and delta connections (balanced only), relation between line and phase voltages, line and phase currents								
	MODULE III [12 hours]								
3.1	Passive and Active Components, Working of PN junction diode, V-I characteristics of PN Junction diode	2							
3.2	Basics of Zener diode, Zener and avalanche breakdown. Basics of Zener voltage regulator	2							
3.3	Block diagram of DC power supply	1							
3.4	Circuit and working of half wave and bridge rectifiers (with and without capacitor filters)	1							
3.5	Construction, working and V-I Characteristics of BJT, Input output characteristics of CE configuration	2							
3.6	Comparison of CE, CB and CC configurations	1							
3.7	Transistor as a switch, Transistor as an amplifier (Circuit Diagram and working)	2							
3.8	Simscape Onramp, Circuit Simulation Onramp	1							
	MODULE IV [10 hours]								
4.1	General block diagram of a Communication system, Block diagram of Fiber optic Communication system	2							
4.2	Block diagram of Satellite Communication	1							
4.3	Concept of AM and FM (No derivation required), Block diagram FM superheterodyne receiver	2							
4.4	Basic concepts of Wired and Wireless communication	1							
4.5	Block diagram of GSM, Comparison of 3G, 4G and 5G communication technologies	2							
4.6	IoT based smart homes	1							
4.7	IoT based healthcare and agriculture	1							
	CO Assessment Questions								
	1. Solve for the mesh currents in the given circuit.?								
CO1	$ \begin{array}{c c} 2\Omega & 6\Omega & 2\Omega \\ \hline & & & & & \\ \hline & & & & \\ \hline & & &$								

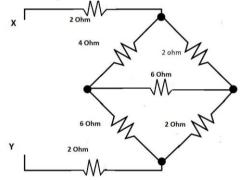
2. Applying Thevenin's theorem, determine the current flowing through the load resistor.



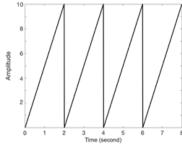
3. Find the node voltages v1 and v2 in the circuit given in Fig theoretically. Also find the power dissipated in the 4Ω resistor. Verify the same using any simulation tool.



4. Determine the equivalent resistance between terminal X-Y in the network.



5. Find the average and rms values of the given triangular signal.



- 6. A sinusoidal voltage of V= 325 sin314t when applied across an L-R series circuit causes a current of I = 14.14 sin (314t 60°) flowing through the circuit. Calculate (i) Impedance of the circuit (ii) value of L and R (iii) the power consumed
- 7. A resistor of 10 Ω , an inductor of 0.3 H and a capacitor of 100 μ F are connected in series across a 230 V, 50 Hz, single phase ac supply. Determine (a) impedance (b) current (c) power in watts (d) circuit power factor (e) voltage across inductor (f) apparent power. Verify the same through any simulation software.
- 8. Explain Kirchhoff's laws with suitable examples.

	9. Derive the expression for energy stored in an inductor and a capacitor 10. An alternating current is represented by i(t)=14.14 sin (377t). Find (i value (ii) frequency (iii)time period and (iv)instantaneous value of current at t=3ms.	•
C02	 Distinguish between statically induced EMF and dynamically induced EM State and explain Faraday's laws of electromagnetic induction. A coil of 200 turns carries a current of 4A. The magnetic flux linkage with the coil is 0.02Wb. Calculate the self-induced emf in the coil. Explain the generation process of 3-phase alternating current Two coils A and B of 500 and 750 turns respectively are connected in secon the same magnetic circuit of reluctance 1.55×10⁶ AT/Wb. Assuming there is no flux leakage, calculate (i) self-inductance of each coil and mutual inductance between coils. 	with ries. that (ii)
	6. A conductor of length 0.5m kept at right angles to a uniform magnetic field flux density 2Wb/m² moves with a velocity of 75 m/s at an angle of 60° to field. Calculate the emf induced in the conductor.	
C03	 Analyze the frequency response of an RC-coupled amplifier. Identify factors determining the lower and upper cutoff frequencies and explain significance in the amplifier's bandwidth. Analyze the output characteristics of a BJT and find out the significance of BJT's operating regions and their impact on the transistor's functionality different circuit applications. Illustrate with the neat diagram the working of a zener voltage regulator. Analyze potential barrier formation and current in a forward biased junction diode. 	their f the ty in
C04	 Compare and contrast between AM and FM. Draw and explain the block diagram of FM superheterodyne receiver. With the help of a neat block diagram, explain the principle of operation GSM. Compare the different types of communication technologies. 	on of

Prepared by,

Ms. Drisya K Sasi, Assistant Professor, Department of EEE Mr. Sebin Davis K, Assistant Professor, Department of EEE Dr. Vishnu Rajan, Associate Professor, Department of ECE Ms. Chinchu Jose, Assistant Professor, Department of ECE Dr. Annet Antony, Assistant Professor, Department of ECE

24ESR105	ALGORITHMIC THINKING WITH PYTHON		L T P		R	С	Year of Introduction			
			0	2	1	4	2024			
Preamble: The syllabus is prepared with the view of preparing the engineering										
graduates to be capable of writing readable Python programs to solve computational										
problems that they may have to solve in their professional lives. The course content is										
decided to cover the essential programming fundamentals, which can be taught within										
the given slots in the curriculum.										

the g	the given slots in the curriculum.											
Prere	quisite	: NIL										
Cours	e Outc	omes:	After th	ie comj	pletion	of the	course	the stu	dent w	rill be a	ble to	
CO 1	Analyze and develop an algorithm for solving computational problems. [Apply]											
CO 2	Articulate in design programs with interactive input and output, utilizing arithmetic expression repetitions, and decision-making. [Understand]											
CO 3	Utilize modular Python programs using functions and process stored data using List, Tuples, Sets, Dictionaries. [Apply]											
CO 4	Understand and implement file operations for reading input and storing output. [Understand]											
					CO - P	O MAI	PPING					
CO	P01	P02	P03	P04	P05	P06	P07	P08	P09	P010	P011	P012
CO1	3	3	3									3
CO2	3	3	3	2			3	3				3
CO3	3			ED	ICATIO	NUS DE	DICATI	ON				3

DI	Continuo	us Assessr	End Semester		
Bloom's Category	Test1	Test 2	Other tools	Examination	
Remember	V	√		$\sqrt{}$	
Understand		$\sqrt{}$		$\sqrt{}$	
Apply			$\sqrt{}$	$\sqrt{}$	
Analyze					
Evaluate					
Create					

Class work

Assessment Pattern for Practical Component

Continuous Assessment Tools

Bloom's Category

CO4

3

Test

3

Remember					√								
Understand					√			↓					
Apply										√			
Analyze													
Evaluate													
Create					D C	- D							
Rlo	om's	Categ		ment	Pattern for Project Component Continuous Assessment Tools								
Dio	om s	Cate	301 y		_								
				Evaluation 1			Evalu	ation 2	2 R	Report			
Remember	•					$\sqrt{}$			$\sqrt{}$				
Understand	d					√			$\sqrt{}$				
Apply													
Analyze													
Evaluate													
Create													
				Ma	rk Distrik	oution	of CIA						
		Th	eory	[L]	Prac	Practical [P]			oject [R]	T-4-1		
Course Structure [L-T-P-R]	At te nd an ce	As sig nm ent	Te st- 1	Te st- 2	Class W		Tes t	Eval uati on 1	Eval uati on- 2	Rep ort	- Total Marks		
2-0-2-1	5	5	7.5	7.5	7.5		5		7.5	5	50		
				To	tal Marks	distril	oution						
Total	Mark	S	С	IA (Ma	arks) ESE (Mai			rk)	Е	SE Dui	E Duration		
10	00			50)		50			2 hi	rs		
	1		E	nd Se	mester Ex	amina	tion [I	ESE]					
PATTERN PAR									PART B				
PATTERN	Γotal c inswer Each ca	stions from each modu of 8 Questions, er any 6 questions. arrying 3 marks 18 marks)			e.	2 questions will be given from each module, out of which 1 question should be answered. Each question can have a maximum of 3 subdivisions.				estion			
					SYLL	ABUS	Each question carries 8 marks. (4x8 = 32 marks)						
İ													

MODULE I: Fundamentals of Algorithms (5 Hours)

Problem Solving strategies — Problem analysis — formal definition of problem — Solution — top- down design — breaking a problem into sub problems- overview of the solution to the sub problems by writing step by step procedure (algorithm) - Implementation of algorithms — use of procedures to achieve modularity.

Examples for algorithm - At least 10 problems (starting with non-numerical examples, and numeric problems like factorial, largest among three numbers, largest among N, Fibonacci.

MODULE II: : Variable Expression and Statements (6 Hours)

Introduction to Python-variables, expressions and statements, evaluation of expressions, precedence, string operations

Control statements, Boolean expressions and logical operators, conditional and alternative executions

MODULE III: Functions (6 Hours)

Functions, calling functions, Recursion, composition of functions, mathematical functions, user-defined functions, parameters and arguments.

MODULE IV: List, Dictionary Data Structures (6 Hours)

Strings and lists — string traversal and comparison with examples. List operations with examples tuples and dictionaries — operations and examples, Introduction to numpy, pandas, matplotlib, Files and exceptions - text files, directories, Introduction to classes and objects - attributes, instances (Basics only)

Textbooks

- 1. Downey, A. et al., How to think like a Computer Scientist: Learning with Python, John Wiley, 2022
- 2. Reema Thereja., Computer Fundamentals and Programming in C, Oxford, 2023
- 3. Lambert K. A., Fundamentals of Python First Programs, Cengage Learning India, 2019
- 4. Rajaraman, V., Computer Basics and C Programming, Prentice-Hall India

Reference books

- 1. Barry, P., Head First Python, , O' Reilly Publishers
- 2. Dromy, R. G., How to solve it by Computer, Pearson India
- 3. Guzdial, M. J., Introduction to Computing and Programming in Python, Pearson India
- 4. Perkovic, L., Introduction to Computing Using Python, 2/e, John Wiley, 2015
- 5. Sprankle, M., Problem Solving & Programming Concepts, Pearson India
- 6. Venit, S. and Drake, E., Prelude to Programming: Concepts & Design, Pearson India
- 7. Zelle, J., Python Programming: An Introduction to Computer Science, Franklin, Beedle & Associates Inc.

NPTEL/SWAYAM Courses for reference:

1. The joy of Computing using Python - https://onlinecourses.nptel.ac.in/noc21_cs32/preview

No.	COURSE CONTENTS AND LECTURE SCHEDULE						
	MODULE I:Fundamentals of Algorithms (5 Hours)						
1.1	Problem analysis — formal definition of problem	1					
1.2	Solution — top- down design	1					
1.3	breaking a problem into sub problems-	1					
1.4							
1.5	Examples	1					
	MODULE II: Variable Expression and Statements (6 Hours)						
2.1	variables, expressions	1					
2.2	statements, evaluation of expressions	1					
2.3	Precedence, string operations	1					
2.4	Control statements	1					
2.5	.5 Boolean expressions and logical operators						
2.6	conditional and alternative executions	1					
	MODULE III: Functions (6 Hours)						
3.1	Functions	1					
3.2	Calling functions	1					
3.3	Type conversion and coercion	1					
3.4	Composition of functions	1					
3.5	Mathematical functions	1					
3.6	User-defined functions, parameters and arguments.	1					
	MODULE IV: : List, Dictionary Data Structures (6 Hours)						
4.1	Strings and lists, string traversal and comparison	1					
4.2	List operations with examples	1					
4.3	tuples and dictionaries, operations and examples	1					
4.4	Files and exceptions - text files, directories	1					
4.5	Introduction to numpy, pandas, matplotlib	1					
	Introduction to classes and objects - attributes, instances	1					

	LESSON PLAN FOR LAB COMPONENT (8 Experiments mandatory	7)						
No.	Topic							
1	Simple desktop calculator using Python. Only the five basic arithmetic operators	1						
2	Create, concatenate, and print a string and access a sub-string from a given string.	1						
3	Familiarize time and date in various formats (Eg. "Thu Jul 11 10:26:23 IST 2024").							
4	Program to find the largest of three numbers.	1						
5	Convert temperature values back and forth between Celsius (c), and Fahrenheit (f). [Formula: c/5 =f-32/9]	1						
6	Program to find the factorial of a number	1						
7	Write program to check whether the given number is Armstrong or not	1						
8	Write various programs to implement numpy, Pandas and matplotlib							
9	Write a program to implement file operations							
10	Write a program to demonstrate OOPs concepts in python							
	LESSON PLAN FOR PROJECT COMPONENT							
No.	Topic	No. of Hours (12)						
1	Introduction and awareness on various stages of a Mini Hackathon.	6						
2	Final Mini Hackathon, Presentation and evaluation.	6						
	CO Assessment Questions							
СО	 1.Write an algorithm to compute sum of series 1 – x2/2 +x4/4-x6/ 2. Give the algorithm and flowchart for finding the largest and sm numbers in each list of N numbers 3. Simple desktop calculator using Python. Only the five basic arit operators 	allest						
СО	 Evaluate the expression x ** y ** z. Given x = 2, y = 3, z=2 Write a python program to display all Armstrong numbers in ea Write a python program to count the number of zeros and negatin each set of n numbers Familiarize time and date in various formats (Eg. "Thu Jul 11 10 2024"). 	ative terms						

CO3	 Why do we need functions? What are the advantages of function Write a python program to find the sum of digits of a number What do you mean by mutability of data structure? Explain with example why we say that list is mutable while tuples are immutable Program to find the factorial of a number
CO4	 Write a python program to create a text file and to input a line of text to it. Display the line pf text with all punctuation mark removed. Create a class rectangle with attributes length, breadth and method area () to calculate the area of the rectangle. Create two instances of the class and call the method for each instance. Write a program to read numbers stored in one file and store the sorted numbers in another after deleting duplicates. Write a program to implement file operations

Dr. Sreeraj R Prof., CSE Ms. Livya George Asst.Prof. CSE



BASIC E ELECTR			RONICS		ND	L	T	P	I	R (C In	Year of Introduction		
ZTESI			INEERING RKSHOP			0	0	2	() [1	2024		
Prean	nble: E	lectrica	l Work:	shop is	intend	led to i	mpar	t skil	lls to	plan	and car	ry out	simple	
electri	cal wii	ing. It is	sessent	ial for	the pra	cticing	gengi	neer	s to i	dentif	y the b	asic pr	actices	
and sa	fety m	easures	in elec	trical w	viring.									
Prere	quisit	e: NIL												
Cours	e Outo	omes:	After th	e comp	letion	of cou	rse th	e stu	ıden	t will l	oe able	to		
CO1	Identify the tools and equipment used for electrical wiring and understand electrical safety measures.[Understand]													
CO2	_	n and degement	_		_									
CO3	Identi	fy vario	us elec	tronic (compor	nents.	[Unde	ersta	and]					
CO4														
					CO - P	O MAI	PPING	ř						
CO	P01	P02	P03	P04	P05	P06	PO	7 P	809	P09	P010	P011	P012	
CO1	2					2				2			3	
CO2	3	3	3	2		- 2				2			3	
CO3	3					2							3	
CO4	3		3	1	3	2	1			2			3	
					ssessi									
Bloom	ı's Cat	egory			Contir				ent 7	ools				
						Classwork					Test1			
Remer												<i>r</i>		
Under	stand				√ 				√ /					
Apply						√ 						√		
Analys							<u>√</u>							
Evalua						V								
Create	!						1							
			ı	Ma	rk Dist	tributi	on of	CIA			1			
	se Str L-T-P-	ucture R]	Atten	dance	Cl	lasswo	ork	L	ab E	Exam	To	tal Ma	rks	
	0-0-2-	0	Ĺ	5	35 10				0	50				
					tal Ma	rk dist					_			
То	tal Ma	rks	CIA	(Mar	ks)	ESE (Marks)				ESE Duration				
	50			50				0				-		

SYLLABUS- DETAILS OF EXPERIMENTS

SECTION – 1 (Electrical Engineering Experiments) Minimum 6 experiments are mandatory

Familiarize with tools and equipment required for wiring; Understand the electrical safety precautions; Identify different types of cables, wires, switches, fuses carriers, MCB, ELCB and MCCB, familiarize the ratings; Demonstrate the Pipe and Plate Earthing Schemes using Charts/Site Visit

Wiring of light circuits (light/ fan point and a 6A plug socket with individual control, Staircase wiring, fluorescent lamp) and power circuit (16 A Power plug socket with a control switch)

Wiring of power distribution arrangement using single phase MCB distribution board with ELCB, main switch and Energy meter.

Familiarization of Rheostat, Step-down Transformers, Measurement and representation of voltage and waveform to scale in graph sheet with the help of CRO; measurement of potential across resistance elements and introducing the concept of relative potential using a DC circuit; Identify battery specifications using different types of batteries

SECTION – 2 (Electronics Engineering Experiments) Minimum 5 experiments are mandatory

Familiarization/Identification of electronic components with specification, Drawing of electronic circuit diagrams using BIS/IEEE symbols, Familiarization/Application of testing instruments and commonly used tools, Testing of electronic components using multimeter

Printed circuit boards (PCB) - Types, Single sided, Double sided, PTH, Processing methods. Design and fabrication of a single sided PCB for a simple circuit. Interconnection methods and soldering practice. Assembling of electronic circuit/system on general purpose PCB, test and show the functioning

Text books

- 1. V N Mittal and Rohit Gupta, "Basic Electrical Engineering"
- 2. National Electric Code (NEC) by National Fire Protection Association
- 3. E A Reeves, "Electric Wiring Practices"
- 4. Basic Electronics: Principles and Applications, Chinmoy Saha, Arindham Halder and Debarati Ganguly
- 5. Basic Electronics and Linear Circuits, N N Bhargava D C Kulshreshtha and S. C. Gupta

Reference books

- 1. "Wiring Practices Manual" by International Brotherhood of Electrical Workers
- 2. "Electrical Wiring: A Practical Guide" by J F McPartland

No. Experiments

Electrical Workshop -12 Hrs

(Minimum 6 experiments are mandatory)

a) Identify different types of cables, wires, switches, fuses, fuse carriers, familiarize the ratings. 1 b) Identify the various protection equipment used in electrical wiring (MCB, ELCB/RCCB and MCCB). Wiring of a simple light circuit for two light/ fan points (PVC conduit wiring) and 2 with individual control. 3 Wiring of light/fan circuit using two way switches. (Staircase wiring) 4 Wiring of fluorescent lamp and a plug (6 A) socket with individual control. 5 Wiring of a simple power circuit for 16A power socket with a control switch. Wiring of power distribution arrangement using single phase MCB distribution 6 board with ELCB, main switch and Energy meter. Familiarisation of step up and step down transformers, (use low voltage transformers) 7 Measurement and representation of voltage and waveform to scale in graph sheet with the help of CRO Familiarization of rheostats, measurement of potential across resistance elements 8 and introducing the concept of relative potential using a DC circuit. a) Identify battery specifications using different types of batteries. (Lead acid, Li 9 Ion, NiCd etc.) b) Demonstrate the Pipe and Plate Earthing Schemes using Charts/Site Visit. **Electronics -12 Hrs** (Minimum 5 experiments are mandatory) Familiarization/Identification of electronic components with specification (Functionality, type, size, colour coding, package, symbol and cost of -Active, Passive, Electrical, Electronic, Electro-mechanical, Wires, Cables, Connectors, Fuses, Switches, Relays, Crystals, Displays, Fasteners, Heat sink etc.) Drawing of electronic circuit diagrams using BIS/IEEE symbols and Interpret data sheets of discrete components and IC's Familiarization/Application of testing instruments and commonly used tools. Multimeter, Function generator, Power supply, CRO, DSO. Soldering iron, Desoldering pump, Pliers, Cutters, Wire strippers, Screw drivers, Tweezers, Crimping tool, Hot air soldering and de-soldering station Testing of electronic components using multimeter - Resistor, Capacitor, Diode, Transistor and JFET. Printed circuit boards (PCB) - Types, Single sided, Double sided, PTH, Processing 5 methods. Design and fabrication of a single sided PCB for a simple circuit. 6 Inter-connection methods and soldering practice. Bread board, Wrapping, Crimping, Soldering - types - selection of materials and safety precautions. Soldering practice in connectors and general purpose PCB, Crimping.

Assembling of electronic circuit/system on general purpose PCB, test and show the functioning (Any two)-Fixed voltage power supply with transformer Rectifier using diode Capacitor filter Zener/IC regulator Square wave generation using IC 555 timer in IC base. Introduction to EDA tools. **CO** Assessment Questions CO1 Identify the tools given to you and demonstrate their proper use. CO1 Demonstrate the electrical safety precautions as a team. CO2 Design and develop the wiring as per the given layout and obtain the output. CO3 A team works to fabricate the component as per the given design using available manufacturing methods and submit the report. CO3 Identify the electronic components in the given figure and assemble the component on a circuit board to enable the required function.

Prepared by,

Ms. Drisya K Sasi, Assistant Professor, Department of EEE

Mr. Sebin Davis K, Assistant Professor, Department of EEE

CO4 Implement a simple circuit in a PCB and obtain the output.

Ms. Anju Babu, Assistant Professor, Department of ECE

Ms. Reshma P S, Assistant Professor, Department of ECE

EDUCATION IS DEDICATION

24HUT007	Communicative English	L	T	P	R	С	Year of Introduction
	Communicative English	0	0	2	0	1	2024

Preamble: This course aims to enhance the communicative English skills of engineering students. The course will cover the four main language skills: listening, reading, writing, and speaking. Students will engage in various activities, including practical sessions in the language lab, to improve their proficiency in English.

Prerequisite: NIL

Course Outcomes: After the completion of the course, the student will be able to

- **CO 1** Improve Listening Skills in English [Apply]
- **CO 2** Enhance Students' Reading Skills in English [Analyze]
- **CO 3** Develop Writing Skills in English [Create]
- **CO 4** Improve Speaking Skills in English [Evaluate]

CO - PO MAPPING

CO	P01	P02	PO3	P04	P05	P06	P07	P08	P09	PO10	P011	PO12
CO 1	1								2	3		
CO 2	1	2								3		
CO 3	1		2	3		4			2	3		
CO 4	1								3	3		

Assessment Pattern for Lab Component

hoses	sincing acteria for Lab component	•
Dla am'a Catagony	Continuous Asses	sment Tools
Bloom's Category	Classwork	Test
Remember		
Understand		
Apply	√ √	
Analyze	EDUCATION IS DED√ATION	$\sqrt{}$
Evaluate	$\sqrt{}$	$\sqrt{}$
Create		

Mark Distribution of CIA

Att dai e	nc		Writing Test	Listening Test	Speaking Test	Total Marks
	5	25	25	20	25	100

Total Marks distribution

Total Marks	CIA (Marks)	ESE (Marks)	ESE Duration				
100 100		0	-				
CVV V A DVVC							

SYLLABUS

MODULE I: Introduction and Listening Skills (4 hours)

Introduction To the Theory of Communication: Types of Communication, Modes of Communication

Listening Skills: Listening: Importance And Benefits of Listening Skill, Different Types of Listening, Understanding different accents and dialects, Note-taking strategies, Strategies for Improving Listening

MODULE II: Reading Skills (4 hours)

Reading: A Passive Skill – Its Importance, Ten Important Reading Strategies and their Benefits, Skimming and scanning techniques, identifying main ideas and supporting details

MODULE III: Writing Skills (4 hours)

Different Styles of Writing, Fundamentals of English Usages, understanding different types of charts, graphs, and diagrams, describing trends and comparing data Structuring an essay, developing arguments and supporting them with examples, Making Notes and Resumes, Report Writing, Fundamentals of Intonation, Correspondence Writing, Means to Enhance Vocabulary, Content Writing

MODULE IV: Speaking Skills and Integrated Review (8 hours)

Speaking Skills: The Importance of Speaking as an active skill; Grammar, Vocabulary, and Phonetics: Tools of Communicative English Developing fluency and coherence; Pronunciation and stress; Techniques for Effective Public Speaking; Group Discussion and Interview Skills; Presentation Skills; People Skills.

Integrated Skills and Review: Business English, Comprehension, Summary and Paraphrasing, Research Methodology and Documentation

Textbooks

- 1. Effective Communication Skills/Kul Bhushun Kumar, P S Salaria, Khanna Book Publishing Co (P) Ltd, New Delhi
- 2. Communication Skills For Engineers & Scientists/ Sangeeta Sharma, Binod Mishra, PHI Learning Pvt Ltd, New Delhi Allon & DEDICATION
- 3. Humanities & Communication Skills/Pearson Education India Pvt Ltd, New Delhi
- 4. Adler B. Ronald and Russell F. Proctor II. Looking Out, Looking In. Cengage Learning. 2017.
- 5. Dianna L. Vanblerkom. College Study Skills. Wadsworth. 2003
- 6. Aggarwal, R. (2003). Effective Communication Skills. Jaipur: Sublime Publications
- 7. Davies, F. 1995, Introducing Reading. Penguin Books.
- 8. Downs, Lisa. Listening Skills Training. USA; ASTD, 2008. Print.

Reference books

- 1. Dawes, L. The Essential Speaking and Listening. Routledge, 2008.
- 2. Cornbleet, S., and Carter, R. The Language of Speech and Writing. Routledge, 2001.
- 3. Harvey, I. (1951). The Technique of Persuasion. London: The Falcon Press.
- 4. Anderson, A. and Lynch, T. (1988) Listening, Oxford: Oxford University, Press.
- 5. Riggenbach, Heidi. Perspectives on Fluency. University of Michigan Press, 2000.
- 6. Dianna L.Vanblerkom. College Study Skills.Wadsworth.2003
- 7. Crystal, D. (2003). English as a Global Language. 2nd edition. Cambridge: Cambridge University Press
- 8. Anderson, Marilyn, Pramod K. Nayar. Critical Thinking, Academic Writing and Presentation Skills. Dorling Kindersley. India 2010

- 9. David Crystal Mother-tongue India Talk for Lingua Franca (ABC, Australia), January 2005 http://www.globalenglish.com/blog/2014/06/10/indian-employers-report-businessenglish-is-essential-totheir-workforce/ by 12/3/14 at 6:15 pm
- 10. Crystal, David (2003). The Cambridge Encyclopedia of the English Language (2nd Ed.). Cambridge University Press. ISBN 0-521-53033-4.

NPTEL/SWAYAM Courses for reference:

1. https://onlinecourses.swayam2.ac.in/cec24 lg08/preview:: Communicative English By Dr. Salia Rex

LESSON PLAN FOR LAB COMPONENT

No. Topic	Горіс						
1	Listening practice using audio resources	4					
2	Reading comprehension exercises and quizzes	4					
3	Writing practice and peer review	4					
4	Essay writing/Resume writing/Report writing and feedback sessions	4					
5	Speaking practice with peers and recording for self-assessment	8					
	CO Assessment Questions						

Listening Test: You will have to listen to four recordings (conversations and monologues) and then answer the questions asked. The recordings are of native English speakers, and various accents are used. Remember, you can hear each recording only once.

- **Recording 1:** You will listen to a dialogue in daily life and context.
- **Recording 2:** You will listen to a monologue about everyday life or social context. For instance, a talk on the condition of streets in an area.
- **Recording 3:** You will listen to a conversation between more than two people placed in a training or educational context. For instance, a teacher discusses an assignment with students.
- **Recording 4:** You will listen to a monologue on any academic subject, such as a college lecture.

Answer 6 question types, including:

- Multiple choice
- Matching
- Plan/map/diagram labelling
- Note completion
- Short answer questions

The Reading test is divided into three parts, each featuring a comprehensive passage from contemporary books, journals, magazines, and newspapers. These passages reflect topics relevant to academic and professional environments in English-speaking contexts.

CO 2 Answer 11 question types, including:

- Multiple choice
- Identifying information

CO1

- Note completion
- Matching headings
- Matching sentence endings
- Summary completion
- Sentence completion
- Flow-chart completion
- Part 1: You are presented with a graph, table, chart, or diagram and asked to describe, summarize, or explain the information in your own words. You may be asked to describe and explain data, describe the stages of a process, explain how something works, or describe an object or event.
 - **Part 2:** You are asked to write an essay responding to a point of view, argument or problem.
 - **Part 1:** (4–5 minutes) Introduction and interview. The examiner will ask you to introduce yourself and confirm your identity. Then, the examiner will ask you generic questions about family, studies, work, and interests.
- Part 2: (3–4 minutes) Individual long turn. The examiner will give you a task card with a topic written on it, with some points you may cover in your speech. You will have one minute to think and prepare the topic; a paper and pencil will be provided to jot down your notes. Once done ideating, you will have a time of one to two minutes to speak on the subject, followed by some questions on the same by the examiner.
 - **Part 3:** (4–5 minutes) Two-way discussion. The examiner will ask more questions related to the topic provided in Part 2 of the Speaking test. You can use this opportunity to talk about more ideas.

EDUCATION IS DEDICATION.



24MAT221	INFINITE SERIES, MULTIPLE INTEGRALS AND VECTOR	L	T	P	R	С	Year of Introduction
	CALCULUS	3	0	0	0	3	2024

Preamble:

This course introduces the concepts and applications of differentiation and integration of vector valued functions, differential equations, Fourier series and multiple integral. The objective of this course is to familiarize the prospective engineers with some advanced concepts and methods in Mathematics which include the Calculus of vector valued functions and has applications across all engineering domains with the help of modern tools.

mouci	model if tools.											
Prere	quisite:	Calcul	us of si	i <mark>ngle</mark> a	nd mul	ti-varia	able fur	nctions				
Course	e Outco	mes: A	After th	e comp	oletion	of the	course	the stu	ıdent v	vill be a	able to	
CO 1	Apply	power	series	and Fo	ourier s	series r	eprese	ntation	ıs to ex	press f	functio	ns,
	and analyze their domains of convergence.[Apply]											
CO 2	Solve double and triple integrals to find areas and volumes of geometrical											
	shapes. [Apply]											
CO 3	Evaluate derivatives and integrals of vector valued functions and explore											
	their a	ipplica ⁻	tions.	[Apply]							
CO 4	Comp	ute lin	e integ	rals, su	ırface i	ntegral	l, volun	ne inte	gral an	d unde	rstand	their
	inter r	elatior	and a	pplicat	ion. [A	Apply]						
CO - PO MAPPING												
CO	P01	P02	P03	P04	P05	P06	P07	P08	P09	PO10	P011	PO12

CO	P01	P02	P03	P04	P05	P06	P07	P08	P09	PO10	P011	PO12
CO 1	3	3	3		2							
CO 2	3	2	2	2	2							
CO 3	3	3		EDU	CATION	I IS DEC	DICATIO	N				
CO 4	3	3			2							

Assessment Pattern

	Contin	uous Assessr	nent Tools	End Semester		
Bloom's Category	Test1	Test 2	Other tools	Examination		
Remember		$\sqrt{}$		$\sqrt{}$		
Understand	V		V	V		
Apply	V		V	V		
Analyses						
Evaluate						
Create						

Mark Distribution of CIA									
				The	eory [L]				
Course Structure [L-T-P-R]	Atte	ndance	Assignn	nent	Test-1	Tes	st-2	Total Marks	
3-0-0-0		5	10		12.5	12	2.5	40	
Total Mark distribution									
Total Marks CIA (M			Marks) ESE (Marks) ES			ES	SE Duration		
100	100			40 60				2.5 hours	
	En	d Semest	er Examin	ation	[ESE]: Pat	tern			
PATTERN	PA	RT A		PART B					
PATTERN 1	8 question Question each Mon question marks Marks: (marks)	modul h should can ha divisio marks.	2 questions will be given from each module, out of which 1 question should be answered. Each question can have a maximum of two sub divisions. Each question carries 9 marks. Marks: (9x4 = 36 marks)						
	1		SYLLA	BUS				l	

MODULE I: Series representation of functions [9hours]

(Text 1: Relevant topics from section 9.3, 9.8

Text 2: Relevant topics from section 11.1,11.2)

Concept of convergence of an infinite series and region of convergence, Series representation of exponential, trigonometric, logarithmic functions (without proofs of convergence), Taylor series representation (without proof, assuming the possibility of power series expansion in appropriate domains), Maclaurin series representation, Fourier series, Euler formulae, Convergence of Fourier series (Dirichlet's conditions), Fourier series of 2π periodic functions, Fourier series of 2π periodic functions, Half range sine series expansion.

MODULE II: Multivariable Calculus-Integration [9hours]

(Text 1: Relevant topics from section 14.1, 14.2, 14.3, 14.5, 14.6)

Double integrals, Reversing the order of integration in double integrals, Change of coordinates in double integrals (Cartesian to polar), Evaluating areas using Double integrals, finding volumes using double integration, Triple integrals, volume calculated as triple integral, Triple integral in cylindrical and spherical coordinates.

MODULE III: Calculus of vector functions [9hours]

(Text 1: Relevant topics from section 12.1, 12.2, 13.6, 15.1, 15.2, 15.3)

Vector valued function of single variable - derivative of vector valued function, Concept

of scalar and vector fields, Gradient and its properties, Directional derivative, Divergence and curl, Line integrals of vector fields, Work done as line integral, Conservative vector field, independence of path, Potential function (results without proof).

MODULE IV: Vector integral theorem [9hours]

(Text 1: Relevant topics from section 15.4, 15.5, 15.6, 15.7)

Green's theorem (for simply connected domains, without proof) and applications to evaluating line integrals, finding areas using Greens theorem. Surface integrals over surfaces of the form z=g(x,y) Flux integrals over surfaces of the form z=g(x,y), Divergence theorem (without proof), Using Divergence theorem to find flux.

Text books

- 1. H. Anton, I. Biven, S.Davis, "Calculus", Wiley, 10th edition, 2015.
- 2. Erwin Kreyszig, Advanced Engineering Mathematics, 10thEdition, John Wiley & Sons, 2016.

Reference books

- 1. B.S. Grewal, Higher Engineering Mathematics, Khanna Publishers, 36 Edition, 2010.
- 2. Veerarajan T., Engineering Mathematics for first year, Tata McGraw-Hill, New Delhi, 2008.
- 3. Peter V. O'Neil, Advanced Engineering Mathematics, Cengage, 7th Edition, 2012
- 4. G.B. Thomas and R.L. Finney, Calculus and Analytic geometry, 9 th Edition, Pearson, Reprint, 2002.
- 5. Louis C Barret, C Ray Wylie, Advanced Engineering Mathematics, Tata McGraw Hill, 6th edition, 2003.
- 6. J. Stewart, Essential Calculus, Cengage, 2nd edition, 2017.

NPTEL/SWAYAM Courses for reference:

- 1. Multi Variable Calculus
 - https://nptel.ac.in/courses/111107108
- 2. <u>Taylor's Theorem, Line Integrals, Green's Theorem</u> https://archive.nptel.ac.in/courses/122/104/122104017/

		No. of
No.	COURSE CONTENTS AND LECTURE SCHEDULE	Hrs [36]
	MODULE 1 [9 hours]	
1.1	Concept of convergence of an infinite series and region of convergence	1
1.2	Series representation of exponential, trigonometric, logarithmic functions (without proofs of convergence)	1
1.3	Taylor series representation (without proof, assuming the possibility of power series expansion in appropriate domains)	1
1.4	Maclaurin series representation	1
1.5	Fourier series, Euler formulae	1
1.6	Convergence of Fourier series (Dirichlet's conditions)	1
1.7	Fourier series of 2π periodic functions, Fourier series of $2l$ periodic functions	1
1.8	Half range sine series expansion	1

1.9	Half range cosine series expansion	1								
	MODULE II [9 hours]	_								
2.1	Double integrals	1								
2.2	Reversing the order of integration in double integrals	2								
2.3	Change of coordinates in double integral (Cartesian to polar)	1								
2.4	Evaluating areas using double integrals	1								
2.5	Finding volumes using double integration	1								
2.6	Triple integrals, Volume calculated as triple integral	1								
2.7	Triple integral in cylindrical coordinates	1								
2.8	Triple integral in spherical coordinates	1								
MODULE III [9 hours]										
3.1	Vector-valued function of single variable - derivative of vector	1								
	valued function									
3.2	Concept of scalar and vector fields	1								
3.3	Gradient and its properties	1								
3.4	Directional derivative	1								
3.5	Divergence and curl	1								
3.6	Line integrals of vector fields	1								
3.7	Work done as line integral	1								
3.8	Conservative vector field	1								
3.9	Independence of path, Potential function (results without proof).	1								
	MODULE IV [9hours]	T								
4.1	Green's theorem (for simply connected domains, without proof) and applications to evaluating line integrals	2								
4.2	Finding areas using Greens theorem	2								
4.3	Surface integrals over surfaces of the form $z=g(x, y)$ Flux integrals	2								
	over surfaces of the form $z = g(x, y)$									
4.4	Divergence theorem (without proof)	2								
4.5	Flux using Divergence theorem.	1								
	CO Assessment Questions									
	1. Derive power series for sin x, cos x and analyze the domains when the domain w	nere these								
	series converge.									
	2. What do you mean by radius of convergence of a power series?	? How is it								
CO1	determined?									
COI	3. Find the Fourier series of the function $f(x)= x $, which is assum	ed to have								
	the period 2π . Show the details of your work. Sketch or graph	the partial								
	sums up to that including cos 5x and sin 5x.									
	Teamwork:									
	Write a MATLAB script to generate the first 10 terms of the Maclau	ırin series								
	for log(1+x). Discuss the behaviour of the series near the end po									
	interval of convergence.	- 7-								
	1. Use a triple integral to find the volume of the solid within the cy	linder								
CO2	$x^2 + y^2 = 9$ and between the planes $z = 1$ and $x + z = 5$.									
1	1 F									

	 Outline the method for finding the volume of a solid using a double integral. Explain the difference between integrating over a region in the xy-plane versus integrating over a region in the xyz-space. Provide an example of calculating volume using a double integral. Use double integration to find the area of the plane region enclosed by the given curves y = sinx, y = cosx for 0 ≤ x ≤ π/4. Teamwork: Using MATLAB, calculate the area of a circle with a given radius using polar coordinates.
CO3	 Describe the parametric curve represented by the equations x = a cost, y = a sin t, z = ct where a and c are positive constants. Sketch the graph and a radius vector of r(t) = cost i + sin t j , 0 ≤ t ≤ 2π. Given that f_X (-5, 1) = -3 and f_y (-5, 1) = 2, find the directional derivative of f at P (-5, 1) in the direction of the vector from P to Q(-4, 3). Teamwork:
	How do you find the tangent and normal vectors to a curve described by a vector valued function?
CO4	 Explain the conditions under which Green's Theorem is applicable Use Divergence Theorem to find the outward flux of the vector field F(x, y, z) = x³ î + y³ ĵ + z² k across the surface of the region that is enclosed by the circular cylinder x² + y²= 9 and the planes z = 0 and z = 2. What is the difference between a scalar surface integral and a vector surface integral? Teamwork: Apply Greens theorem to calculate area of an ellipse (major axis-4units, minor)
	axis-3units) in MATLAB.
	Prepared by

EDUCATION IS DEDICATION

Prepared by Rani Thomas Asst. Prof, ASH

24PHC 222	PHYSICS FOR ELECTRICAL	L	T	P	R	С	Year of Introduction			
	SCIENCE	3	0	2	0	4	2024			
Preamble: E	Preamble: Enable the students to explore advanced topics in modern physics, focusing									
on semiconductor behaviour, quantum mechanics, electromagnetic theory, dielectrics,										
superconduc	ctivity, lasers, and fibre opt	ics. S	tuden	ts wi	ll del	ve in	to theoretical			

foundations, practical applications, and experimental techniques essential for understanding and contributing to cutting-edge technologies in physics and related

Prerequisite: Basic knowledge in Physics and Mathematics.

disciplines.

Course Outcomes: After the completion of the course, the student will be able to

- Apply the characteristics of intrinsic semiconductors in the derivation of electron and hole densities, intrinsic carrier concentration and formation of pn junctions.

 [Apply]

 Apply the knowledge of basic Quantum Mechanics in the behavior of matter and
- CO 2 Apply the knowledge of basic Quantum Mechanics in the behavior of matter and understand the fundamentals of electromagnetic theory. [Apply]
- CO 3 Describe the fundamental principles of Dielectric, Polarisation and superconductivity. [Understanding]
- Apply the basic concepts of lasers and optical fibres to get theoretical foundations and practical aspects in various fields. [Apply]
- Apply basic knowledge of principles and theories in physics to conduct experiments. [Apply]

CO - PO MAPPING

CO	P01	PO2	P03	P04	PO5	P06	P07	P08	P09	PO10	P011	P012
CO1	3	3		LDC	CATIO	A ID DEI	DICATIO	ZIN				2
CO2	3	3										2
CO3	3	3										2
CO4	3	3										2
CO5	3	3			2				2			2

Assessment Pattern for Theory Component

	Continu	ıous Assessme		
Bloom's Category	Test1	Test 2	Other tools	End Semester Examination
Remember	<u> </u>	─ ✓	<u> </u>	<u> </u>
Understand	\checkmark	√	√	√
Apply	<u> </u>	<u> </u>	<u> </u>	<u> </u>
Analyse				
Evaluate				

Create										
		Asse	ssment Patter	n for the I	ab compo	nent				
			С	ontinuou	s Assessi	ment T	ools			
Bloom's Ca	tegory		Class	work			Tes	t1		
Remember			Y			\checkmark				
Understand		✓					Y	/		
Apply			~	<u> </u>						
Analyse										
Evaluate										
Create										
	Mark Distribution of CIA									
Course	Attondo	nce Assignment		Theory [L]	Practical [P]			Total	
Structure [L-T-P-R]	Attenda			Test-1	Test-2	Lab work	Lal Exa		Total Marks	
3-0-2-0	5		5	7.5	7.5	15	1	0	50	
			Total Mar	ks distrib	ution		<u> </u>			
Total Marks	s	CIA	(Marks)	ESE (Marks) ESE					ıration	
100			50 _{FDUCATION}	50 2 hou					ours	
		End	l Semester Exa	mination	[ESE]: Pat	<u>tern</u>				
PATTERN		P	ART A		PART	В		E	SE Marks	
			ons from	2 questions will be give						
			lule, 8	each mo						
	_		s, each carries 3	question should be answered				F.0		
PATTERN 2	_		nswer any 6	Each question can have a maximum of 2 subdivisions.					50	
			6x3 =18	Each question carries 8						
	mar	ks)		marks.						
				Marks: (4x 8 = 32	marks)				
SYLLABUS										
MODULE I : Semiconductor Physics (9 Hours)										
Intrinsic sem	niconduc	tor,	Derivation of	density o	of electro	n in co	nducti	on	band and	

density of holes in valence band, Intrinsic carrier concentration, Variation of intrinsic carrier concentration with temperature, Extrinsic semiconductor(qualitative),

Formation of pn junction, Fermi level in semiconductors-intrinsic and extrinsic, Energy band diagram of pn junction - Qualitative description of charge flow across a pn junction - Forward and reverse biased pn junctions, Diode equation (Derivation), I-V Characteristics of pn junction, Solar cells- IV Characteristics, Efficiency

MODULE II: Quantum Mechanics & Electromagnetic Theory (9 Hours)

Introduction to quantum Mechanics, Wave Nature of particles, Heisenberg's Uncertainty Principle-Applications, Absence of electron inside the nucleus, Formulation of time-dependent and time-independent Schrodinger equations, Particle in a one- dimensional box - Derivation of energy eigenvalues and normalised wave function,

Magnetic flux density, Magnetic Intensity, Intensity of magnetisation, Permeability, Susceptibility (Qualitative)Laws of magnetism, Classification of magnetic Materials-Para, Dia & Ferro Magnetism, Maxwell's Equations (No Derivation), Velocity of Electromagnetic waves in free space

MODULE III: Dielectrics & Superconductivity (9 Hours)

Dielectric constant, Polarisation, Permittivity & Relative permittivity, Relation between polarisation and dielectric constant, Types of Polarization, Internal fields in liquids and solids, Clausius Mossotti Relation, Dielectric loss(qualitative), Dielectric breakdown (qualitative).

Superconductivity, Transition temperature, Critical field, Meissner effect, Type I and Type II Superconductors. BCS Theory, Applications of Superconductors.

MODULE IV: Laser & Fibre Optics (9 Hours)

Properties of laser, Absorption, Spontaneous emission and stimulated emission, Principle of laser - conditions for sustained lasing - Population inversion, Pumping, Metastable states, Basic components of laser - Active medium, Energy source, Optical resonant cavity, Construction and working of Ruby laser, Applications of laser.

Optical fibre-Principle of propagation of light, Types of fibres-Step index and Graded index fibres, Multimode, Single mode; Acceptance angle, Numerical aperture – Derivation, Applications of optical fibres - Fibre optic communication system (block diagram)

Text books

- 1. M.N. Avadhanulu, P.G. Kshirsagar, TVS Arun Murthy "A Textbook of Engineering Physics", S. Chand &Co., Revised Edition 2019.
- 2. H.K. Malik, A.K. Singh, "Engineering Physics" McGraw Hill Education, Second Edition 2017.

Reference books

- 1. Arthur Beiser, "Concepts of Modern Physics", Tata McGraw Hill Publications, 6th Edition 2003.
- 2. D.K. Bhattacharya, Poonam Tandon, "Engineering Physics", Oxford University Press, 2015.
- 3. Md.N. Khan & S. Panigrahi "Principles of Engineering Physics 1 & 2", Cambridge University Press, 2016.
- 4. Aruldhas G., "Engineering Physics", PHI Pvt. Ltd., 2015.
- 5. B Premlet., "Advanced Engineering Physics", Phasor Books,11th edition,2021.
- 6. Dominic and. A. Nahari, "A TextBook of Engineering physics', Owl Books Publishers, Revised edition, 2016.
- 7. H.D Young and R.A Freedman, "University Physics with Modern Physics" 2020, 15th Edition, Pearson, USA.
- 8. B Premlet, "Introduction to solid state devices", Phasor Books.
- 9. Griffiths "Introduction to Electrodynamics" 4th Edition, Pearson.

NPTEL/SWAYAM Courses for reference:

Module I: Semiconductor Optoelectronics

https://nptel.ac.in/courses/115102103

Semiconductor Optoelectronics

https://nptel.ac.in/courses/115102026

Module II: Quantum Mechanics

https://nptel.ac.in/courses/115101107

Electromagnetism

https://nptel.ac.in/courses/115106122

Module III: Brief course on superconductivity

https://nptel.ac.in/courses/115103108

Module IV: Introduction to Laser ATION IS DEDICATION

https://nptel.ac.in/courses/115102124

No.	COURSE CONTENTS AND LECTURE SCHEDULE	No. of Hours [36]							
	MODULE I: Semiconductor Physics (9 Hours)								
1.1	Intrinsic semiconductor	1							
1.2	Derivation of density of electron in conduction band and density of holes in valence band	1							
1.3	Intrinsic carrier concentration, Variation of intrinsic carrier concentration with temperature	1							
1.4	Extrinsic semiconductor(qualitative)	1							
1.5	Formation of pn junction, Fermi level in semiconductors-intrinsic and extrinsic	1							
1.6	Energy band diagram of pn junction - Qualitative description of charge flow across a pn junction	1							
1.7	Forward and reverse biased pn junctions	1							
1.8	Diode equation (Derivation)	1							

1.9	I-V Characteristics of pn junction	1
	MODULE II: Quantum Mechanics & Electromagnetism (9 Hours)
2.1	Introduction, Wave nature of particles, Physical Significance of Wave Function	1
2.2	Heisenberg's Uncertainty Principle-Applications Absence of electron inside the nucleus	1
2.3	Formulation of time dependent Schrodinger equations	1
2.4	Formulation of time independent Schrodinger equations	1
2.5	Particle in a one- dimensional box - Derivation of energy eigenvalues and normalized wave function	1
2.6	Magnetic field and Magnetic flux density, Permeability and susceptibility	1
2.7	Gauss's law for Magnetic flux density, Ampere's Circuital law, Faraday's law	1
2.8	Classification of magnetic materials-Para, Dia and Ferro magnetic materials	1
2.9	Maxwell's Equations, Velocity of Electromagnetic waves in free space (Derivation)	1
	MODULE III : Dielectrics & Superconductivity(9 Hours)	
3.1	The dielectric constant, Polarisation, Permittivity & Relative permittivity,	1
3.2	Relation between polarisation and dielectric constant, Types of Polarization.	2
3.3	Internal Fields in liquids and solids, Clausius Mussotti Relation	1
3.4	Dielectric loss(qualitative), Dielectric breakdown(qualitative),	1
3.5	Superconductivity, Transition temperature, Critical field,	1
3.6	Meissner effect	1
3.7	Type I and Type II superconductors	1
3.8	BCS Theory	1
3.9	Applications of Superconductors	
	MODULE IV: Laser & Fibre Optics (9 Hours)	
4.1	Properties of laser, Absorption, Spontaneous emission and stimulated emission	1
4.2	Principle of laser - conditions for sustained lasing – Population inversion, Pumping, Metastable states,	1
4.3	Basic components of laser - Active medium, Energy source, Optical resonant cavity,	1
4.4	Construction and working of Ruby laser, Applications of laser.	1
4.5	Optical fibre-Principle of propagation of light	1
4.6	Types of fibres -Step index and Graded index fibre, Multimode, Single mode	1
4.7	Acceptance angle, Numerical aperture –Derivation,	1

4.8	4.8 Applications of optical fibres								
4.9	4.9 Fibre optic communication system (block diagram)								
	LESSON PLAN FOR LAB COMPONENT								

No.	Торіс	No. of Hours	Experiment
			V-I characteristics of solar cells.
1	Semiconductor Physics	2	Diode characteristics.
		2	V-I characteristics of Zener diodes.
		2	Measure the size of lycopodium powder using a laser.
2	Quantum Mechanics & Electromagnetic Theory	2	Quantum mechanical tunnelling using simulation.
		2	Prove Faraday's law
	Dielectrics & Superconductivity	2	Determination of the dielectric constant of solids and liquids
3		CATION IS	Variation of the magnetic field with temperature using simulation.
		2	Determination of wavelength of Laser using diffraction grating.
4	Laser & Fibre Optics	2	CRO-Measurement of frequency and amplitude of wave forms.
		2	Determination of the Numerical Aperture and acceptance angle of an optic fibre cable.

(Any 2 experiments from each topic to be completed)

CO Assessment Questions

	,
CO1	 Explain the variation of intrinsic carrier concentration with temperature. Derive the density of electrons in the conduction band and the density of holes in the valence band in the intrinsic semiconductor. Explain the energy band diagram of the pn junction. Explain the construction and working of a solar cell and draw its V-I characteristics.
CO2	 Give the physical significance of wave function? Write down the Schrodinger equation for a particle in a one dimensional infinite square well potential and also derive the equation for normalised wave function and energy eigenvalues for a particle in 1 D Box. Compare the properties of paramagnetic, diamagnetic and ferromagnetic materials with two examples for each. A magnetizing field of 1800 A/m produces a magnetic flux of 3 x 10 -5 Wb in an iron bar with a cross-sectional area of 0.2 cm². Calculate the permeability.
CO3	 Define Dielectric constant and polarisation also derive the relation between them. When NaCl crystal is subjected to an electric field of 50V/cm. the resulting polarization is 2.215 x 10 -7 C/cm². Calculate relative permittivity of NaCl. What is the Meissner effect? Show that a superconductor is a perfect diamagnet. Distinguish between type I and type II superconductors with suitable diagrams and examples.
CO4	 Distinguish between spontaneous and stimulated emission. Explain the construction and working of a ruby laser with schematic and energy level diagrams. Determine the Numerical Aperture of an optic fibre cable. The numerical aperture of an optic fibre is 0.295, and the refractive index of the core is 1.54. Calculate the refractive index of cladding and acceptance angle.
CO5	 Draw the V-I Characteristics of Zener Diode Determine the size of lycopodium powder using a laser. Determine the wavelength of a laser source using a diffraction grating arrangement. Determination of the Numerical Aperture and acceptance angle of an optic fibre cable.

Prepared by

Ms. Jasmine Johny Asst. Prof, ASH

24EST	003	EN	IGIN	EERING (GRAPI	HICS	L	Т	P		С	Year Introdu	ction
Pream	hla.						3	0	0	0	3	202	24
		_								_			,
	_	_	_		-						_	ble desig	
_		_		_		_						l principl e develo	
		_										tion. This	_
	• •							_	•	•	•	them for	
in Engii							Ü			•	Ū		
Prereq	uisite	: Nil											
Course	Outco	mes: A	fter t	he comp	letion	of the c	nurse	the	stu	dent s	will h	e able to	
													C
		ate the p nd solid:		-	rthogr	aphic p	roject	ions	to j	prepa	re pr	ojections	of
				iews and	develo	nn surf	aces of	a oiv	<i>i</i> en	solid	ΓAnr	alvl	
	Conver Apply		en 21	D orthog	raphic	views a	and 3L) isor	net	ric pr	oject	ions effe	ctively.
Į.	тррту	J			CO-D	O MAP	DINC						
СО	P01	P02	PO	3 PO4	P05	P06	P07	PO	8	P09	PO :	10 PO11	P012
CO1	3	3	2								2		
CO2	3	3	2		1						3		
			_	EDI	CATIO	LUC DE	DICATI	ONL					
CO3	3	3	2	EDU	CAHO	N I2 DE	JICAH	UN			3		
			-	Assess					•				
Bloc	m's C	ategory	7	Cont	inuou	s Asses	ssmer	t To	ols			nd Seme xaminat	
				Test1		Test2	(ther	· to	ols	£	Xaiiiiiat	1011
Remem	ber							•	/				
Unders	tand								/				
A 1													
Apply				✓		✓		•				✓	
Analyze)												
Evaluat	e												
Create													
			I	Mai	rk Dist	tributio	on of (CIA					
Cour	se						T	heor	y[I	L-T]			

Structure [L-T-P-R]	Attend	Attendance		Test-2	Class work, Assignmen	' I INTAL WARKS
3-0-0-0	5		10	10	15	40
			Total Ma	arks dist	ribution	
Total Marks CIA			A(Marks)		ESE(Marks)	ESE Duration
100			40		60	2hrs 30min
		End Ser	nester Ex	aminati	on [ESE]: Patte	rn
]	PART A			PART B	ESE Marks
PATTERN 3	3	NA	eac que eac	uestions th modul estion sh th carryin		

SYLLABUS

MODULE I: Introduction to Engineering Drawing and Orthographic Projection of Points and Lines (11 Hours)

Introduction: Relevance of technical drawing in engineering field. Types of lines, Dimensioning, BIS code of practice for technical drawing. (No questions for the end semester examination)

Projection of points in different quadrants, Projection of straight lines inclined to one plane and inclined to both planes. Traces of a line. Inclination of lines with reference planes True length and true inclinations of line inclined to both the reference planes.(Questions limited to Lines in first quadrant, lines in first & second quadrants, lines in first & third quadrants, Lines in third quadrant)

MODULE II: Orthographic Projections of Solids (10 Hours)

Projection of Simple solids such as Triangular, Rectangle, Square, Pentagonal and Hexagonal Prisms, Pyramids, Cone, Cylinder and tetrahedron. Projection of solids in simple position. Projection of solids with axis inclined to one of the reference planes and with axis inclined to both reference planes.

MODULE III: Section of solids and Development of Surfaces (10 Hours)

Sections of Solids: Sections of tetrahedron, Prisms, Pyramids, Cone, Cylinder with axis in vertical position and cut by different section planes. True shape of the sections. (Exclude true shape given problems)

Development of Surfaces: Development of surfaces of the solids and solids cut by different section planes with axis of the solid perpendicular to HP. (Exclude problems with through

holes and shortest distance between two points)

MODULE IV: Isometric Projection and Multi-view Projection (5 Hours)

Isometric Projection: Isometric scale- Isometric View and Projections of Prisms, Pyramids, Cone, Cylinder, Frustum of Pyramid, Frustum of Cone, Sphere, Hemisphere and their combinations.

Multi view Projection- Conversion of pictorial views to orthographic view(F.V,T.V & S.V)

Textbooks

- 1. P.I. Varghese, Engineering Graphics, Tata McGraw Hill Education
- 2. Prof. J Benjamin, Engineering Graphics, Pentex Publishers
- 3. John, K.C. Engineering Graphics, Prentice Hall India Publishers.
- 4. N.D. Bhatt, Engineering Drawing , Charotar Publishing House
- 5. Agrawal, B. And Agrawal, C.M., Engineering Drawing, Tata McGraw Hill Publishers.

Reference books

- 1. Luzaddff, W.J. and Duff, J.M., Fundamentals of Engineering Drawing, PHI.
- 2. Duff, J.M. and Ross, W.A., Engineering Design and Visualisation, Cengage Learning.

NPTEL/SWAYAM Courses for reference:

- Engineering Drawing, Prof P.S. Robi, IIT Guwahati https://nptel.ac.in/courses/112103019
- 2. Engineering Graphics and Design, Naresh V Datla, Sunil R Kale, IIT Delhi https://archive.nptel.ac.in/courses/112/102/112102304/

No.	COURSE CONTENTS AND LECTURE SCHEDULE	No. of Hours (36)								
1.1	1.1 Relevance of technical drawing in engineering field. Types of lines and their Uses									
1.2	Dimensioning, BIS code of practice for technical drawing.	1								
1.3	Orthographic Projection Concepts-Projection of points in different quadrants- Problems	1								
1.4	Projection of straight lines parallel to both HP and VP- Problems	1								
1.5	Projection of straight lines perpendicular to either HP or VP and parallel to other- Problems	1								
1.6	Projection of straight lines inclined to either HP or VP and parallel to other- Problems	1								
1.7	Trace of a line- Concept	1								
1.8	Projection of straight lines inclined to both HP and VP – Line rotation method- Problems	2								
1.9	Projection of straight lines inclined to both HP and VP – Plane rotation method- Problems	2								
	MODULE II (10 Hours)	_								
2.1	Types of Solids	1								
2.2	Projection of solid in simple position- Problems	1								

2.3	Projection of solid inclined to any one reference plane. – Problems Projection of solid inclined to both reference plane Problems	3									
2.4	5										
	MODULE III (10 Hours)										
3.1	Types of Section planes and True shape of section	1									
3.2	3.2 Sectional view of solids when section plane is parallel to HP and Perpendicular to VP- Problems										
3.3	Perpendicular to HP- Problems										
3.4	Sectional view of solids and true shape of section when section plane is inclined to HP and Perpendicular to VP- Problems										
3.5	Sectional view of solids and true shape of section when section plane is inclined to VP and Perpendicular to HP- Problems	1									
3.6	Development of surfaces- concept	1									
3.7	Development of surfaces- Prism	1									
3.8	Development of surfaces- Pyramid	1									
3.9	Development of surfaces- Cone and Cylinder	1									
3.10	Development of sectioned solids-Problems	1									
	MODULE IV (5 Hours)										
4.1	Isometric Projection- Isometric Scale- Isometric Drawing	1									
4.2	Isometric Projection/drawing of solids- Problems	1									
4.3	Isometric Projection/drawing of Combination of solids –Problems	1									
4.4	Isometric Projection/drawing of sphere & hemisphere –Problems	1									
4.5	Multi-view Projection Concept -Problem	1									
	Total Hours	36									
	CO Assessment Questions										
	1 The distance between end projectors of a line CD is 65mm. End	l C is 15mm									
	above HP and 40mm in front of VP. Its front view and top view										
	angle of 40° and 45° respectively with XY- line. Draw the projection										
	true length and true inclinations with HP and VP, and locate its										
	line is in the first quadrant.	duces, file									
		of 500 with									
	2 The front view of a line AB measures 70mm and makes an angle										
	XY-line. The end A is in the HP and the VT of the line is 30mm ab										
	line is inclined at 40° to the VP. Draw the projections of the line,	iina its true									
CO1	length and true inclination to HP, and locate its HT.										
	3 One end point of line AB is 12 mm above HP and is 15 mm in from										
	other endpoint is 50 mm above HP and is 42 mm in front of V	P. Draw the									
	projections of line AB if its elevation measures 70 mm. Find out its true lengt										
	and the true inclinations with respect to the reference planes.										
	4 A cone of base diameter 40 mm and axis 60 mm long touches the VP or										
	point of its base circle. The axis is inclined at 30° to VP and the fi										
	its axis is inclined at 45° to XY line. Draw its projections.										
	- '	ng on HP on									
	5 A square pyramid of base edge 30 mm and height 60 mm is resting on HP on its triangular face such that the square face edge on HP is inclined 30° to VP.										

	Draw its projections. A pentagonal prism 30 mm base edge and 60 mm height is on HP on one of its base edges so that the axis is inclined at 45° with HP and the base edge of which it rests is inclined at 30° with VP. Draw the projections of the solid.	
CO2	 A pentagonal pyramid side of base 30 mm, height 65 mm has its base on the ground and one of its base edge is parallel to and nearer to VP. This pyramic is cut by a section plane perpendicular to VP, passing through a point on the axis which is 20 mm below the apex and making an angle of 40° with H Draw the front view, sectional top view and true shape of the section. A hexagonal prism of base side 35 mm and height 65 mm rests on its base of HP with one of the base edges parallel to VP. It is cut by a section plan inclined towards right at an angle of 30° to HP and perpendicular to VP. The section plane meets the axis of the prism at a height of 45 mm from the base Draw the front view, sectional top view, and true shape of the section. A pentagonal prism of base 30 mm and axis 60 mm long is kept with its base on HP with a base edge perpendicular to VP. It is cut by a plane inclined a 45° to HP, perpendicular to VP and passing through the midpoint of the axis Draw the development showing the remaining portion of the solid. 	id he IP.
	1. A hemisphere of diameter 60 mm is placed centrally over a square slab of side 50mm and height 40 mm, with its flat surface facing upward. Draw the	
CO3	isometric view of the combination 2. A hexagonal pyramid of base edge 25 mm and height 40 mm is surmounted centrally over a cube of 50 mm side. The cube is lying on HP on one of it square faces so that one base edge of the cube and one base edge of the pyramid are parallel to VP. Draw the isometric view of the combination. 3. Draw the orthographic projections (front view, top view, and left side view of the following figure. The front view direction is marked with a long arrowmarking as X. Any missing dimension may be suitably assumed. A dimensions are in mm	ed its he w)

Prepared by Dr Nixon K, Principal Mr. Mathews V J Asst. Prof, ASH

24ESC204	PROGRAMING IN C	L	T	P	R		Year of Introduction
	2 220 0222 222 0	2	1	2	0	4	2024
Preamble:	The syllabus is prepared with the vie	w (of p	rep	arin	g th	ne Engineering

Preamble: The syllabus is prepared with the view of preparing the Engineering Graduates capable of writing readable C programs to solve computational problems that they may have to solve in their professional life. The course content is decided to cover the essential programming fundamentals which can be taught within the given slots in the curriculum.

Prerequisite: NIL

P01

PO2

CO

Course Outcomes: After the completion of the course the student will be able to

- **CO 1** Analyze a computational problem and develop an algorithm/flowchart to find its solution. [Analyze]
- CO 2 Develop readable C programs with branching and looping statements, which uses Arithmetic, Logical, Relational or Bitwise operators. [Understand]
- **CO 3** Write readable C programs with arrays, string, structure or union for storing the data to be processed and develop a readable multi-function C program by using recursion if required, to find the solution to the computational problem **[Apply]**
- Write readable C programs which use pointers for array processing and parameter passing and operation in files. [Apply]

	CO - P	UMAH	PING		
P04	P05	P06	P07	P08	P09
2			7		

CO 1	3	3	3	2	- 1				2
CO 2	3	3	3	3	_				2
CO 3	3	3	3	3				2	2
CO 4	3	3	3	3				3	3

Assessment Pattern for Theory Component

Continuous Assessment Tools End Semest					
Bloom's Category	Test 1	Test 2	Other tools	Examination	
Remember					
Understand					
Apply					
Analyze	√				
Evaluate					
Create					

Assessment Pattern for Lab Component

Assessment rattern for Lab component							
Bloom's Category	Continuous Assessment Tools						
	Evaluation 1	Evaluation 2	Report				
Remember							
Understand							
Apply							
Analyze							
Evaluate							
Create							

Mark Distribution of CIA											
	A	Theory [L- T]			Practical [P]			Total			
Course Structure [L-T-P-R]	tt e n d a n c	Assi	_	Test-1	Test-2	Contin		L	ab Exa	ım	Marks
2-1-2-0	5	5		7.5	7.5	15 10		10		50	
	1			Total	Marks	listributio	n				
Total M		S		CIA (Mar	ks)	,				Duration	
100)			50		5(50 2 hou			ırs	
				End Seme	ester Ex	amination	[ESE]				
PATTERN PART A							ESE	E Marks			
2 Questions from each module. Any full 6 Questions, each carrying 3 marks (6x3 = 18 marks)			A	2 question from each which 1 de answer Each ques maximum subdivisio Each ques marks. (4x	modul question ed. tion car o ns. stion c	e, o n sh n ha of arri	out of nould ave a 3		50		
SYLLABUS											

31LLADU3

MODULE I: Basics of Computer Hardware and Software (7 Hours)

Processor, Memory, Input& Output devices,

Application Software & System software: Compilers, interpreters, High level and low-level languages Introduction to structured approach to programming, Flow chart Algorithms, Pseudo code (bubble sort, linear search - algorithms and pseudocode

MODULE II: Program Basics (8 Hours)

Basic structure of C program: Character set, Tokens, Identifiers in C, Variables and Data Types, Constants, Console IO Operations, printf and scanf

Operators and Expressions: Expressions and Arithmetic Operators, Relational and Logical Operators, Conditional operator, size of operator, Assignment operators and Bitwise Operators. Operators Precedence

Control Flow Statements: If Statement, Switch Statement, Unconditional Branching using goto statement, While Loop, Do While Loop, For Loop, Break and Continue statements. (Simple programs covering control flow)

MODULE III: Arrays, Strings and Functions (13 Hours)

Arrays: Arrays Declaration and Initialization ,1-Dimensional Array, 2-Dimensional Array

String processing: In built String handling functions (strlen, strcpy, strcat and strcmp,

puts, gets) **Introduction to modular programming**: writing functions, formal parameters, actual parameters Pass by Value, Recursion, Arrays as Function Parameters structure, union, Storage Classes, Scope and lifetime of variables, *simple programs using functions*

MODULE IV: Pointers and Files (9 Hours)

Pointers: Declaring pointers, accessing data though pointers, NULL pointer, array access using pointers, pass by reference effect

File Operations: open, close, read, write, append, Sequential access and random access to files: In built file handling functions (rewind(), fseek(), ftell(), feof(), fread(), fwrite()), simple programs covering pointers and files.

Textbooks

- 1. Schaum Series, Gottfried B.S., Tata McGraw Hill, Programming with C, 1996
- 2. E. Balagurusamy, Mcgraw Hill, Programming in ANSI C, 8/e, 2019
- 3. Asok N Kamthane, Pearson, Programming in C, 3/e, 2015
- 4. Anita Goel, Pearson, Computer Fundamentals, 2010.

Reference books

- 1. Anita Goel and Ajay Mittal, Pearson, Computer fundamentals and Programming in C
- 2. Brian W. Kernighan and Dennis M. Ritchie, Pearson, C Programming Language
- 3. Rajaraman V, PHI, Computer Basics and Programming in C
- 4. Yashavant P, Kanetkar, BPB Publications, Let us C

NPTEL/SWAYAM Courses for reference:

- Introduction to Programming in C https://archive.nptel.ac.in/courses/106104128/
- 2. Problem solving through programming in C https://archive.nptel.ac.in/courses/106105171/
- 3. C Programming and Assembly Language DEDICATION https://archive.nptel.ac.in/courses/106106210/

<u> </u>	my di diri v diri p condenini do di body 100100210			
No.	COURSE CONTENTS AND LECTURE SCHEDULE	No. of Hours (36)		
	Module 1: Basics of Computer Hardware and Software (7 Hours)			
1.1	Basics of Computer Architecture: Processor, Memory, Input& Output devices	2		
1.2	Application Software & System software: Compilers, interpreters, High level and low-level languages	2		
1.3	Introduction to structured approach to programming, Flow chart			
1.4	Algorithms, Pseudo code (bubble sort, linear search - algorithms and pseudo code)	2		
	MODULE II: Program Basics (8 Hours)			
2.1	Basic structure of C program: Character set, Tokens, Identifiers in C, Variables and Data Types, Constants, Console IO Operations, printf and scanf	2		
2.2	Operators and Expressions: Expressions and Arithmetic Operators, Relational and Logical Operators, Conditional operator, sizeof	2		

	operator, Assigni Precedence	ment ope	rators and Bitwise Operators. Operators		
2.3	Control Flow Statements: If Statement, Switch Statement, Unconditional Branching using go to statement, While Loop, Do While Loop, For Loop, Break and Continue statements. (Simple programs covering control flow)				
			, Strings and Functions (12 Hours)		
3.1		n and Init	cialization, 1-Dimensional Array, 2-	2	
3.2			String handling functions (strlen, strcpy, s), Simple programs covering arrays and	2	
3.3	Introduction to m parameters, actua		rogramming, writing functions, formal ters	2	
3.4	Pass by Value, Re	cursion, A	arrays as Function Parameters	3	
3.5	simple programs	using fun		3	
			Pointers and Files (6 Hours)		
4.1	Basics of Pointer: declaring pointers, accessing data though pointers, NULL pointer, array access using pointers, pass by reference effect				
4.2	File Operations:	File Operations: open, close, read, write, append 4			
4.3	4.3 Sequential access and random access to files: In built file handling functions (rewind (), fseek(), ftell(), feof(), fread(), fwrite(), simple programs covering pointers and files. LESSON PLAN FOR LAB COMPONENT				
No.	Topic	No. of	Experiment (8 Programs Mandato	rvì	
	10010	Hours (24)	ATION IS DEDICATION	-9)	
1.	Familiarization of Hardware Components. Familiarization of Linux environment	2	 Familiarization of Hardware Compon Computer Familiarization of Linux environment - do Programming in C with Linux 		
2.	Familiarization of console I/O and operators in C	2	Familiarization of console I/O and operato i) Display "Hello World" ii) Read two numbers, add them an their sum iii) Read the radius of a circle, cal area and display it	ıd display	
3.	Basic structure of C program. Operators and Expressions	2	 Read 3 integer values and find the large them. Read a Natural Number and check wh number is prime or not 		

4.	Arrays & Strings	4	Read n integers, store them in an array and find their sum and average Read two strings (each one ending with a \$ symbol), store them in arrays and		
5.	Structure, Union	3	 concatenate them without using library functions. Read two input each representing the distances between two points in the Euclidean space, store these in structure variables and add the two distance values. Using structure, read and print data of n employees (Name, Employee Id and Salary) 		
6.	Simple programs using functions	3	Find the factorial of a given Natural Number n using recursive and non-recursive functions		
7.	Simple programs using Pointer	4	Do the following using pointers i) add two numbers ii) swap two numbers using a user defined function		
8.	File Operations	4	Create a file and perform the following i) Write data to the file ii) Read the data in each file & display the file content on console iii) append new data and display on console		
		CO As	sessment Questions		
CO1	 Write short note on processor and memory in a computer. What are the differences between compiled and interpreted languages? Give example for each. With the help of a flow chart, explain the bubble sort operation. Illustrate with an example Display "Hello World" Program 				
CO2	 Write a C program to read a Natural Number through keyboard and to display the reverse of the given number. For example, if "3214567" is given as input, the output to be shown is "7654123". Is it advisable to use <i>goto</i> statements in a C program? Justify your answer. With suitable examples, explain various operators in C. Read the radius of a circle, calculate its area and display it 				
CO3	1. Write a function in C which takes a 2-Dimensional array storing a matrix of numbers and the order of the matrix (number of rows and columns) as arguments and displays the sum of the elements stored in each row.				

	4. Find the factorial of a given Natural Number n using recursive and
	non-recursive functions
CO4	 With an example, explain the different modes of opening a file. Differentiate between sequential files and random-access files? Using the prototypes explain the functionality provided by the following functions. i)(rewind(), ii)fseek() iii)ftell(), iv) fread(), v) fwrite() With a suitable example, explain the concept of pass by reference. Create a file and perform the following i) Write data to the file ii) Read the
	in each file & display the file content on console iii) append new data and on console

Prepared by

Ms. Minnuja Shelly Asst. Prof, CSE Ms. Anly Antony Asst. Prof, CSE



24BM	R205	ANATO				L	T	[]	PI	₹	С		r of uction			
		BIO	MEDIC	AL EN	GIN	EEI	RS	3	0	(0 1	L	4	20	24	
Prean	ıble:							ı	1	II.			I			
To un	dersta	nd the A	Anatom	y and	Phys	siol	ogy of	the h	uma	an bo	dy, by	st	tudyin	ig the v	arious	
Humai	n body	y syster	ns like	nervo	ous,	mι	ısculos	kelet	al, d	cardi	ovasc	ula	ar and	d respi	ratory	
throug	gh Clas	sroom l	ectures	s as we	ll as	Pr	oject B	ased	Leai	rning	g (PBL).				
Prere	quisit	e: Basic	functio	nal un	ders	star	nding o	f the	hun	nan b	ody.					
		comes: A			•											
CO 1		fy the n		_		of t	he stru	ctura	ıl an	ıd fuı	nction	al	organ	ization	of the	
	huma	n body.	[Under	stand]												
CO 2	Under	stand t	he Hun	ıan Cir	cula	itor	y syste	ms; s	pec	ifical	ly, ab	ou	t the F	hysics		
		ed. [Un														
CO 3	Explo	re the H	uman l	Respira	ator	y sy	stems	to ur	ider	stan	d the i	ne	chani	cs invo	lved.	
	[Appl	[Apply]														
CO 4	Apply the basic concepts of Human Anatomy and Physiology to various clinical															
	scenarios as micro projects. [Apply]															
CO - PO MAPPING																
СО	P01	P02	P03	P04	PC)5	P06	PO'	7 I	P08	P09]	PO10	P011	P012	
CO 1	3	2					3			2					2	
CO 2	2	3	2				2			2					3	
CO 3	2	2	3		1		3		7	2						
CO 4	3	3				1	2			3					2	
	I.	- N	Asses	sment	Pat	tter	n for T	heo	ry C	omp	onen	t		I	I .	
			Cont	inuou	s As	ses	sment	Too	ls				End	l Seme	ster	
Bloom	ı's Cat	egory	-	Γest 1			Test	2	0	ther	tools		Exa	aminat	ion	
Remer	nber			$\sqrt{}$										$\sqrt{}$		
Under	stand			$\sqrt{}$										$\sqrt{}$		
Apply				$\sqrt{}$												
Analyz				$\sqrt{}$												
Evalua																
Create	!		A		D - 4		C I		C	·						
	Rloom	ı's Cate		sment	. rat	iter	n for I						t Tool	c		
	DIUUII	15 Cate	gury		Fva	dua	tion 1	lunu			ıatior				ort	
Remer	nber				LVU	iiuu	ition 1			Lvan	141101			КС	, or t	
Under																
Apply																
Analyz	ze				_				_							
Evaluate																
Create									√				$oxed{\int}$			
				Ma	ark	Dis	tributi	ion o	f CL	A						

Atte		Th	eory [L]		Project [R]				
nda nce	Assi; mer	_	est-1	Test-2	Evaluati on 1	Evaluati on2	Report	Total Marks		
5	5	7.	5	7.5	10	10	5	60		
				Total Mar	rks distribu	ition				
To	otal Ma	arks	CL	A (Marks)	ESE	(Marks)	ESE I	Duration		
	100			50		50	2.	5 hrs.		
		_	End Se	mester Exa	mination [l	ESE]: Patter	n			
PATTE	ERN			RT A		PART B				
		2 questi each mo								
DATTE	י מחי	Answer	any 6 q	luestions	should b	should be answered.				
PATTE	KN Z	_			rks.Each que	Each question can have a				
		Marks:	$(6 \times 3 = $	18 marks)	maximu	maximum of 2 subdivisions.				
					Each que	Each question carries 8 marks.				
				4 x 8= 32 ma	arks)					
		•		SY	LLABUS					
		MO	DIII E I	Introduction	on to Anato	my & Dhyci	ology			

MODULE I: Introduction to Anatomy & Physiology

Introduction to Human body and cellular structure: Definitions, structural & functional organization of human body –cells, tissues, organs & systems, Cell: Basic structure, organelles & their functions. Cell membrane – structure, transport across cell membranes- active and passive transport.

Musculoskeletal system (Project Based Learning): Types of muscles- cardiac and smooth muscles, mechanism of muscle contraction. Functions of skeletal system, Bone – classification & composition, structure of long bone – compact and spongy bone. Joints in the human body – classification and possible movements.

MODULE II: Nervous System

Nervous System: General organization, Neurons – structure & types, Central nervous system – Brain - structure and functions of each part, Spinal cord - structure – spinal and cranial nerves, spinal reflex, Brain Stem – basic structure & functions. Peripheral nervous system: Efferent & afferent division. Autonomic nervous system: Sympathetic & Parasympathetic nervous system. Special senses –Organ of vision, hearing & equilibrium, taste and smell –structure & basic mechanisms.

MODULE III: Cardiovascular System

Cardiac Muscle: The Heart as a Pump and functions of the Heart Valves-Rhythmical Excitation of the Heart- Normal Electrocardiogram-Electrocardiographic Interpretation of Cardiac Muscle and Coronary Blood Flow, Cardiac Arrhythmias and their Electrocardiographic interpretation

Circulatory System: Biophysics of circulatory system: Biophysics of Pressure, Flow, and Resistance-The Microcirculation and Lymphatic System: Capillary Fluid Exchange, Interstitial Fluid, and Lymph flow. Introduction on Heart Valves and Heart Sounds; Valvular and Congenital Heart Defects- Basics- Cardiac failure

MODULE IV: Respiratory System

Respiratory system- Structure of lungs- Mechanics of respiration- Lung volume and capacities- Physical Principles of Gas Exchange; Diffusion of Oxygen and Carbon Dioxide through the Respiratory Membrane. Respiratory Insufficiency- Pathophysiology, Diagnosis, Oxygen Therapy- Pulmonary Abnormalities- Hypoxia and Hypercapnia.

Urinary System-Structure and function of organs-Kidneys-Nephron-Renal Function-Process involved in urine formation, Micturition, Body fluids, Acid-Base balance.

Textbooks

- 1. Laura Lee Sherwood, Human Physiology: From Cells to Systems, Brooks/Cole, Cengage Learning.
- 2. Arthur C. Guyton, Textbook of Medical Physiology, Prism Books (Pvt) Ltd & W.B. Saunders Company.

Reference books

- 1. Samson Wright, Cyril A. Keele (editor), Eric Neil (editor): Applied Physiology, Oxford University Press.
- 2. J.B.West.: Best and Taylor's Physiological Basis of Medical Practice, Williams and Wilkins, Baltimore.
- 3. Valerie C. Scanlon, Tina sanders: Essentials of anatomy and physiology
- 4. W.F.Ganong: Review of Medical Physiology, Prentice-Hall, Connecticut.
- 5. Anne Waugh, Allison Grant Ross and Wilson, Anatomy and Physiology in Health and Illness, 10th Edition

NPTEL/SWAYAM Courses for reference:

- 1. Human Physiology -Prof. Nishikant Subedar, IISER Pune https://onlinecourses.nptel.ac.in/noc24_bt05/preview
- 2. Physiology and Biochemistry -Dr. Ramtej J. Verma, Gujarat University https://onlinecourses.swayam2.ac.in/cec20 bt19/preview

No.	COURSE CONTENTS AND LECTURE SCHEDULE	No. of Hours
		(36)
1.1	Introduction to Human body and cellular structure: Definitions,	2
	structural & functional organization of human body - cells, tissues,	
	organs & systems.	
1.2	Cell: Basic structure, organelles & their functions. Cell membrane -	2
	structure, transport across cell membranes- active and passive	
	transport.	
1.3	Musculoskeletal systems: Types of muscles- cardiac and smooth	2
	muscles, mechanism of muscle contraction.	

1.4	Functions of skeletal system, Bone – classification & composition.	2								
1.5	Structure of long bone – compact and spongy bone. Joints in human	2								
	body – classification and possible movements									
	MODULE II									
2.1	Nervous System: General organization, Neurons – structure & types	2								
2.2	Central nervous system - Brain - structure and functions of each part	2								
2.3	Spinal cord - structure - spinal and cranial nerves, spinal reflex,	2								
	Brain Stem – basic structure & functions									
2.4	Peripheral nervous system: Efferent & afferent division. Autonomic	2								
	nervous system: Sympathetic & Parasympathetic nervous system									
2.5	Special senses -Organ of vision, hearing & equilibrium, taste and	2								
	smell –structure & basic mechanisms.									
	MODULE III									
3.1	Cardiac Muscle: The Heart as a Pump and functions of the Heart	2								
	Valves-Rhythmical Excitation of the Heart- Normal									
	Electrocardiogram									
3.2	Electrocardiographic Interpretation of Cardiac Muscle and Coronary	2								
	Blood Flow, Cardiac Arrhythmias and Their Electrocardiographic									
	interpretation									
3.3	Circulatory System: Biophysics of circulatory system: Biophysics	2								
	of Pressure, Flow, and Resistance-The Microcirculation and									
	Lymphatic System: Capillary Fluid Exchange, Interstitial Fluid, and									
	Lymph flow									
3.4	Introduction on Heart Valves and Heart Sounds; Valvular and	2								
	Congenital Heart Defects- Basics- Cardiac failure									
	MODULE IV	_								
4.1	Respiratory system: Structure of lungs- Mechanics of respiration-	2								
	Lung volume and capacities									
4.2	Physical Principles of Gas Exchange; Diffusion of Oxygen and Carbon	2								
	Dioxide through the Respiratory Membrane									
4.3	Respiratory Insufficiency— Pathophysiology, Diagnosis, Oxygen	2								
	Therapy- Pulmonary Abnormalities- Hypoxia and Hypercapnia.									
4.4	Urinary System- Structure and function of organs-Kidneys-Nephron-	2								
	Renal function-Process involved in urine formation, Micturition,									
	Body fluids, Acid-Base balance.									
	PROJECT									
11 Ar	valuza and compare the muccular activity in terms of cignals do	virrad bry the								

- 1. Analyze and compare the muscular activity in terms of signals derived by the contraction and relaxation of specific groups of muscles (EMG Signals).
- Analyze which pair of muscles are responsible for agonistic and antagonistic joint movements using a digital goniometer.
- 3. Compare the tensile and compressive bone strengths by mechanical loading.

	mparative study of different groups of muscles using force genera	ated by force
ser	LESSON PLAN FOR PROJECT COMPONENT	
No.	Topic	No. of Hours (13)
1	Preliminary Design of the Project	2
2	Zeroth presentation (4th week)	2
3	Project work - First Phase	2
4	Interim Presentation	2
5	Project work - Final Phase & Report writing	2
	(discussions in class during project hours)	
6	Final Evaluation, Presentation and Exhibition (11th and 12th weeks)	3
	CO Assessment Questions	
CO1	 What are the main components of the structural and functional of the human body? How does the cell membrane facilitate transport across cell mem What are the differences between active and passive transport membranes? What are the types of muscles found in the human body, and differ? Explain Cardiac Cycle in detail using a diagram that includes vol 	branes? rt across cell how do they
CO2	 and pressure changes. What role does pressure play in the functioning of the heart and to of blood throughout the circulatory system What are the principles behind the interaction between blood vessel walls in the circulatory system? How does fluid dynamics explain the flow of blood through the a and capillaries? 	he movement
C03	 Mention the functions of Sodium - Potassium pump? What are the primary muscles involved in the process of insexpiration? What role do pressure differences play in the movement of air in the lungs? How does the diaphragm contribute to the mechanics of breathing. 	nto and out of
C04	 Summarize fluid and electrolyte balance of the urinary system. Identify the role of clinical consultation and literature survey in p to Anatomy and Physiology What are the ethical aspects involved in project related to healthough. What is the relevance of simulations in the understanding of Hurand Physiology 	care scenarios

Prepared by: Dr. Reshma Jose, Asst. Prof., BME Mr. Jayakrishnan Asst. Prof., BME

24HU	24HUT006 AM		OFESSIO D SUSTA			L	Т	P	R	С	Year Intro	of oduction	on	
DI		DE	VELOPN	IENT		1	0	2	0	2	2024	Ļ		
Preamble: Engineering Ethics enables students to explore the ethical principles and responsibilities of engineers in their professional practice, using real-world case studies. Sustainable Development transform our world, recognize interdependence, enhance quality of life, enhance human responsibilities, eliminate pollution, conserve natural resources and uplift human-nature coexistence. Relevant case studies impart students, effective ways to practically apply their skills and their understanding of learned facts to a real-world situation. The presentation of case studies will provide an opportunity to read, understand and prepare technical report about sustainable, professional and socially responsible projects.														
Prere	quisite	e: NIL												
Cours	e Outco	mes:	After th	e comp	letion o	of the c	ourse	, the s	tude	nt wi	ll be a	ble to		
CO1			key eth	•	•		oral de	evelop	mer	it the	ories t	hat sha	pe the	
CO2	_		role and	•			iginee	rs thr	ough	real	world	case s	tudies	
соз	recogn	nize g	the re good pr develop	actices								_		
CO4			case stu rt stude										ts	
					CO – P	O MAI	PPING	i i						
СО	P01	PO2	P03	P04	PO5	P06	P07	PO	8 F	09	PO 10	P0 11	P0 12	
CO1			1			3	2	3		2			3	
CO2			1			3	2	3		2	3	2	3	
CO3			1			3	3	2		2			3	
CO4			1			3	3	2		2	3	2	3	
					Assessi	ment I	Patter	'n						
	loom's itegory	-		Continuous Assessment Tools Tost 1 Tost 2 Assignment								Case studies		

Test 2

✓

Category

Remember

Test 1

✓

Assignment

Understand	1	1	1	✓
Apply	✓	1	1	✓
Analyze				✓

Mark Distribution of CIA

			Theory [L]	Practical [P]		
Course Structure [L-T-P-R]	Atten danc e	Assignm ent	Test-1	Test-2	Case Study	Total Marks
1-0-2-0	5	5	20	20	50	100

SYLLABUS

MODULE 1

Introduction to Professional Ethics-Morals, Values and Ethics, Personal and Professional ethics

Key ethical Principles-Honesty, integrity, respect, responsibility

Moral Development Theories (Kohlberg's theory, Gilligan's theory)

Case studies on professional responsibility (Hyatt Regency Walkway Collapse, Ethical consideration in the design and deployment of autonomous vehicle)

MODULE 2

Engineering as Experimentation – Engineers as responsible Experimenters-Engineers as Managers, Consulting Engineers, Engineers as Expert witnesses and advisors Codes of Ethics- Plagiarism-Professional Rights-Employee right- IPR Discrimination. Ethical challenges posed by emerging technologies

Case Studies on emerging technologies (Artificial Intelligence)

MODULE 3

Introduction to Sustainable Development- Concept of Sustainability- pillars of sustainability- social- economic -environmental sustainability.

MDG - SDG- Nexus between Technology and sustainable development.

Case studies on SDGs. Case studies on Nexus between Technology and Sustainable development.

MODULE 4

Pathways for sustainable development - Social aspects - poverty- hunger - health - education- gender equality. Economic aspects- society- consumers - industries. Environmental aspects - renewable energy- zero waste - Carbon emission- conservation

of ecosystem- global environmental issues Case studies on Sustainable habitat, Sustainable Industry

Textbooks

- 1. Mike W Martin and Roland Schinzinger, Ethics in Engineering,4th edition, Tata McGraw Hill Publishing Company Pvt. Ltd, New Delhi,2014.
- 2. Our Common Journey: A Transition Toward Sustainability. National Academy Press.
- 3. Sustainable Development., Susan Baker, Taylor and Francis
- 4. Elliott, Jennifer. 2012. An Introduction to Sustainable Development. 4th Ed. Routledge, London
- 5. Rogers, Peter P., Kazi F. Jalal, and John A. Boyd. "An introduction to sustainable
- 6. development." (2012).

Reference books

- 1. Charles D Fleddermann, Engineering Ethics, Pearson Education/ Prentice Hall of India, New Jersey, 2004.
- 2. Charles E Harris, Michael S Protchard and Michael J Rabins, Engineering Ethics-Concepts and cases, Wadsworth Thompson Learning, United states, 2005.
- 3. Guidelines for Professional Conduct for Civil Engineers ASCE, 2008
- 4. UN Millennium Project (2005) Investing in Development: A Practical Plan to Achieve the Millennium Development Goals, Overview.
- 5. World Bank (2006) Enhancing Agricultural Innovation: How to Go beyond the Strengthening of Research Systems, World Bank: Agriculture and Rural Development
- 6. World Commission on Environment and Development (1987) Our Common Future, Oxford, OUP.

NPTEL Course

- 1. Ethics in Engineering Practice https://nptel.ac.in/noc/individual course.php?id=noc18-mg25
- Non-Conventional Energy Sources
 https://nptel.ac.in/noc/individual course.php?id=noc18-ge14
- 3. Education for Sustainable Development https://onlinecourses.nptel.ac.in/noc22 hs61/preview

No.	COURSE CONTENTS AND LECTURE SCHEDULE	No. of Hours (36 hours)							
MODULE 1 (4 Hours)									
1.1	Introduction to Professional Ethics-Morals, Values and Ethics	1							

No.	Topic	No. of Hours (20)							
	LESSON PLAN FOR CASE STUDIES								
4.4	Case studies on Sustainable habitat, Sustainable Industry	1							
4.3	Environmental aspects - renewable energy- zero waste - Carbon emission- conservation of ecosystem- global environmental issues	1							
4.2	Economic aspects- society- consumers - industries	1							
4.1	Pathways for sustainable development, social aspects - poverty-hunger - health -education- gender equality	1							
	MODULE 4 (4 Hours)								
3.4	Case studies on Nexus between Technology and Sustainable development	1							
3.3	Case studies on SDGs EDUCATION IS DEDICATION	1							
3.2	MDG - SDG- Nexus between Technology and sustainable development	1							
3.1	Introduction to Sustainable Development- Concept of Sustainability-pillars of sustainability-social-economic -environmental sustainability								
	MODULE 3 (4 Hours)								
2.4	Ethical challenges posed by emerging technologies. Case Studies on emerging technologies (Artificial Intelligence	1							
2.3	Codes of Ethics- Plagiarism-Professional Rights-Employee right- IPR Discrimination.								
2.2	Consulting Engineers, Engineers as Expert witnesses and advisors	1							
2.1	2.1 Engineering as Experimentation – Engineers as responsible Experimenters-Engineers as Managers								
	MODULE 2 (4 Hours)								
1.4	Case studies on professional responsibility (Hyatt Regency Walkway Collapse, Ethical consideration in the design and deployment of autonomous vehicle)	1							
1.3	Key ethical principles-Honesty, integrity, respect, responsibility. Moral Development Theories (Kohlberg's theory, Gilligan's theory)	1							
1.2	Personal and Professional ethics	1							

1	Do Case studies of emerging trends in technology, sustainable, socially and professionally responsible projects	5							
2	Selection of a case study for presentation and prepare a technical report								
No.	Case Study Assessment	Marks							
1	Selection of case study - Relevance of topic to the Course								
2	Preparation of case study								
3	Submission of Technical Report on case study	25							
CO Assessment Questions									
CO1	 Define integrity and point out ethical values. Discuss in detail about moral development theories Investigate the responsibilities of a professional with case studies 								
CO2	 Illustrate the role of engineers as experimenters. Exemplify the engineers as managers. Investigate the ethics in emerging technologies with case studies 								
CO3	 Explain the necessity for Sustainable Development. Enumerate SDG. Describe the challenges and barriers to sustainable development Give any three examples for Nexus between Technology and Sustainable development. 								
CO4	 Describe Sustainable practices for achieving Economic sustainability Enumerate global environmental issues Investigate the Sustainable practices for sustainable habitat with cas studies 								

Prepared by: Ms. Mini M, Asst. Prof., CE Ms. Elsa Raju A, Asst. Prof., CSE Ms. Uma E S, Asst. Prof., CSE

								 -					Yea	r of
24E	SL007					AWING WORKS		L	Т	P	R	С	Introd	
		& IV	IANUF	ACTUR	ang	WUKKS	пор	0	0	2	0	1	20	24
	mble:							_						
		_		_			_				-		al of cor	-
													s. Stude s for pl	ents will
														will be
														hods of
						industry	_							
	equisit													
			After t	he com	pletio	on of the	cours	e the	e stu	den	t wi	ll be	e able to	1
CO1	Identify mechanical operations in accordance with manufacturing of products. [Understand]													
CO2		Application of advanced metrology instruments used in general workshop.												
		Accomplish model making using modern manufacturing method.[Apply]												
CO3		Execute 2D and 3D drawing using CAD software.[Apply]												
CO4	8 6 [117]													
				<u> </u>		-PO MA								
CO	P01	P02	P03	P04	P05	P06	P07	PO	8 1	209	P	01	0 PO11	P012
CO1	2									2				
CO2					3					2				
CO3				FC	2) ICAT	IONIST	EDICA	TION				3		
CO4					3									
					Asse	ssment								
Bloor	m's Cat	egory				Contin		Asse	ssm					
_						Classw	<u>ork</u>			T	est?	1		
	mber						<u>√</u>							
	rstand						<u> </u>						√ √	
Apply Analy							<u>√</u>						V	
Evalu							<u>√</u>							
Creat							V							
5.040	· - · · · · · · · · · · · · · · · · · ·			M	ark D	istribu	tion of	CIA						
	Cour	Classwork		La	Lab Exam			Total						
Course Attendance Structure											Marks			
[L-T-P-R]														
	0-0-2-0 5						35 10)	50			
				T	otal N	Iark di	stribu	tion						

Total Marks	CIA(Marks)	ESE(Marks)	ESE Duration
50	50	0	-

SYLLABUS-DETAILS OF EXPERIMENTS

SECTION – 1 (Manufacturing Lab Experiments) Minimum 5 experiments are mandatory

General study of manufacturing process – Foundry – Sheet metal – Fitting – Welding – Metrology – Modern manufacturing method – Power tools.

SECTION – 2 (CAD Lab Experiments) Minimum 5 experiments are mandatory

Introduction to Computer Aided Drawing (CAD) - 2D Drafting - 3D Modeling

Textbooks

- 1. Mechanical Workshop Practice, K C John PHI Learning Edition 2, 2010
- 2. Engineering Materials, S C Rangwala Charotar Publishing House Pvt Limited Edition 43, 2019
- 3. Engineering Graphics Essentials with AutoCAD 202x Instruction Kirstie Plantenberg ,SDC Publication 2023

Reference Books

- 1. Elements of Workshop Technology Vol-1-Manufacturing Processes S K Hajra Choudhury A K Hajra Choudhury Nirjhar Roy MPP Media Promoters and Publishers2008
- 2. AutoCAD 3D Modeling: Exercise Workbook Steve Heather Industrial Press Inc., U.S.

LIST OF EXPERIMENTS

	Manufacturing - 12Hrs (Minimum 5 experiments are mandatory)		
No.	Experiments		
1	General-Introduction to workshop practice – safety precautions – Basic first aid knowledge – Study of workshop tools		
2	Welding- Understanding arc welding process and components – Experiment on horizontal bead formation.		
3	Metrology- Common measuring instruments used in workshop, experiments to measure using instruments like Vernier Caliper, micrometer, Vernier Height Gauge (Ordinary & Digital).		
4	Modern manufacturing method-3D printing		
5	Power Tools-Demonstration of the following power tools – Portable DC inverter welding set, portable power planer, Portable jig saw machine, Portable circular saw, Portable Drilling machine, Angle grinder.		
6	Foundry- Understanding of foundry tools – Experiment on Bench moulding.		
7	Fitting- Understanding the tools used for fitting and knowledge of at least one model		

CAD LAB - 12Hrs (Minimum 5 experiments are mandatory) Computer Aided Drawing (CAD): Introduction, Role of CAD in design development of new products, Advantages of CAD. 2D Drawing Exercise I: Introduction to common drafting tools and annotations. 2 D Drawing Exercise II: Introduction to common modification tool				
(Minimum 5 experiments are mandatory) Computer Aided Drawing (CAD): Introduction, Role of CAD in design development of new products, Advantages of CAD. 2D Drawing Exercise I: Introduction to common drafting tools and annotations.				
Computer Aided Drawing (CAD): Introduction, Role of CAD in design development of new products, Advantages of CAD. 2D Drawing Exercise I: Introduction to common drafting tools and annotations.				
development of new products, Advantages of CAD. 2D Drawing Exercise I: Introduction to common drafting tools and annotations.				
2D Drawing Exercise I: Introduction to common drafting tools and annotations.	gn and			
annotations.				
2 2D Drawing Exercise II: Introduction to common modification tool				
0	S.			
3 2D Drawing Exercise III: 2D drafting and property changing.				
4 2D Drawing Exercise IV: 2D drafting using different drafting method	ods.			
5 2D Drawing Exercise V: Drafting orthographic projection and isom	2D Drawing Exercise V: Drafting orthographic projection and isometric view.			
6 3D Drawing: Introduction to different 3D modeling tools.	3D Drawing: Introduction to different 3D modeling tools.			
7 3D Drawing Exercise I: Introduction to solid editing.	3D Drawing Exercise I: Introduction to solid editing.			
8 3D Drawing Exercise II: Introduction to different modify tools.				
CO Assessment Questions				
1. Identify the tools given to you and demonstrate their proper u	se.			
2. Choose a suitable manufacturing process to make the given mo	odel.			
CO2 1. Identify the given measuring instrument and demonstrate its p	proper use.			
2. Take the 3D printout of the given drawing.				
1. Prepare 2D drawings using CAD software.				
2. Prepare 3D drawings using CAD software.				
1. Find the advantages of 3D printing compared to	traditional			
manufacturing processes. IN IS DEDICATION				
2. Find the limitations of 3D printing compared to traditional man processes.	nufacturing			

Prepared by Mr. Anoop Lonappan, Asst. Prof., ASH Mr. Mathews V J, Asst. Prof, ASH Mr Jojo P J, Lab Instructor Mr Aashik P P, Lab Instructor